Indonesia's Ministry of Forestry – International Tropical Timber Organization Project RED-PD 007/09 Rev. 2 (F)

Enhancing Forest Carbon Stock to Reduce Emission from Deforestation and Degradation through Sustainable Forest Management (SFM) Initiatives in Indonesia

# REPORTS on

# the International Meeting on Forest-Based Climate Change Policies and Action Plans in Indonesia







# Indonesia's Ministry of Forestry International Tropical Timber Organization RED-PD 007/09 Rev 2 (F)



Enhancing Forest Carbon Stock To Reduce Emission From Deforestation And Degradation Through Sustainable Forest Management (SFM) Initiatives In Indonesia

# Reports on the International Meeting on Forest-Based Climate Change Policies and Action Plans in Indonesia

Jakarta, Indonesia May 10-11, 2012





### **Contents:**

•	Background	1
•	Participants	2
•	Date & Venues	2
•	Meeting Wrap up & Recommendations	2
	Objectives	3
	The Expected Outcome	3
	Key Issues and Challenges	3
	Meeting Summary	3
	Recommendations	3
•	Annexes	5
	A. Agenda of the meeting	7
	B. Speeches of ITTO and Indonesia's Ministry of Forestry	11
	C. Meeting's Wrap Up and Recommendation	17
	D. Minutes of Meeting	21
	E. List of Participants	35
	F. Presentations (Indonesia, India, and Korea)	45
	G. Photographs documentation	155



Jakarta, May 10 - 11, 2012

### **REPORT**

### 1. Background

Indonesia ranks as the third of the world's largest tropical forest following Brazil and Congo. It might play an essential role to succeed in reducing emissions from deforestation and forest degradation (REDD+), consisting of carbon conservation, sustainable forest management (SFM), carbon stock enhancement, and reducing emissions from deforestation and forest degradation. REDD+ in developing country becomes national and international issues, and need for SFM to be part of any scheme in the tropics has been becoming important. It is recognized that SFM will not completely eliminate deforestation and forest degradation problems, SFM, however, will improve forest management and bring it economically feasible, ecologically sustainable and socially acceptable management practices. Unfortunately, the majority of stakeholders/parties locally and globally has not had complete information on SFM in enhancing forest-based carbon stock, carbon sequestration, and carbon storage in green products. Sustainable Forest Management within such forest functions as production forests, conservation forests and protected forests, and community forest (private-owned forests) should be included in of REDD+ programs. In Indonesia, sustainable management of production forest has been practiced through an evaluation by independent institutions in which natural forest concession holders are graded according to criteria and indicators.

The Indonesian governmen in G-20 Pittsburgh meeting and COP 15 announced that Indonesia committed voluntarily to reduce its emission by 26 percent below BAU levels by 2020 unilaterally. It has also indicated to increase emission reduction target further to 41% with support from developed countries. This is considered as Indonesia support to the world's commitment as agreed at the Bali COP under long cooperative action to implement unilateral National Appropriate Mitigation Actions (NAMAS). The latest governmental regulations relating toclimate change are the Indonesian Presidential regulations of Number 61 of 2011 on National Action Plans for Reducing Green House Gases and the Presidential Decree Number 71 of 2011 on Inventory of National Green House Gases. These indicate major political will from government.

As stated in Presidential Decree Number 61/2011, sustainable forest management will be one of the key strategies for Indonesia in reducing its emission and also carbon sequestration. SFM is not only assisting Indonesia in meeting the emission reduction target but also in ensuring sustainability of economic development through production of forest and non-forest products and other environmental services. At present, GoI is beginning to develop policies and initiate programs and demonstration activities to reduce emissions from deforestation and forest degradation including forest conservation, SFM and sink enhancement (REDD+).

Positive interests have recentrly grown to reduce emissions from deforestation and forest degradation derived from forestry practices in Indonesia, but data and information of those REDD+ initiatives need to be mapped and to be shared. Those will offer opportunities and different lessons-learned to generate credits from other carbon offset based on SFM initiatives in Indonesia. Some efforts have been implementing to enhance these aspects, among others through the Indonesian

government and International Tropical Timber Organization project RED-PD 007/09Rev. 2 (F) which will be implemented in two years of August 2010 to August 2012. The objectives of the project are to promote SFM as an important option for forest-based climate change mitigation to reduce emissions from deforestation and forest degradation and to develop a draft of national strategy in maintaining and increasing forest carbon stock through SFM. To achieve these goals and to promote stakeholder's awareness on SFM important roles in reducing emissions from deforestation and forest degradation, the project is implementing several activities such as data publication, study and analysis on SFM relating to forest-based climate change, focus discussion, national workshops, international workshops of relevant stakeholders, namely governments (central and provincial government, private sectors, forest and agricultural and mining associations, agricultural universities, and non-governmental organizations, aid organization, climate and forest experts, and relevant forest community

That is why the Indonesian Ministry of Forestry in collaboration with International Tropical Timber Organization (ITTO) RED-PD 007/09Rev.2 (F), as one of the project activities, organized a-two day international meeting on Forest-Based Climate Change Policies and Action Plans in Indonesia held in Jakarta, Indonesia on May 10-11, 2012. The objective of the meeting was to share information upon study in sustainable forest management initiatives to REDD+ and to obtain inputs from consumers and producers of ITTO member countries on how to strengthen forest-based climate change policies and action plans in Indonesia, and also to give a opportunity to other invited countries to share their views on these aspects.

### 2. Participants

Participants were from ITTO's consumers and producer countries, including Indonesia with a total almost 80 participants of relevant offficials (central governments, provincial governments, non-governmental organizations, forest associations, forest concessions, agricultural colleges, aid organizations) and were from overseas such as Cambodia, India, Korea, Lao PDR, Malaysia, Myamar, and Philippines. In addition, foreign embassy based in Jakarta attending the meeting were Embassy of Japan and Korea. List of participants is attached to this report. In addition, ITTO's representative (Dr. Steve Johnson) was also present and delivered a keynote speech to the meeting.

### 3. Date and Venues

This international was held in two days of May 10-11, 2011 in Jakarta, including a field visit to community-based teak plantation of KPWN Purwakarta, and state forest company of Perum Perhutani in West Java. This meeting was giving India and Korea to present their papers on forest-based climate change. The agenda of the meeting is attached.

### 4. Meeting Wrap up & Recommendation

The ITTO project [RED-PD 007/09. Rev. 2 (F)]] of Enhancing Forest Carbon Stock to Reduce Emissions from Deforestation and Degradation through Sustainable Forest Management Initiatives in Indonesia has been implemented for almost two years. The project which started in August of 2010 was mainly [aims] to assist Indonesia to exercise the REDD+ implementation and to share best practice of sustainable forest management and markets for forest ecosystem services including carbon, as well as lesson learned to other ITTO member countries. The project is funded by ITTO donor countries: Japan, Switzerland, USA, and Norway.

### 4.1. Objectives

- To share information based upon study on sustainable forest management for a fores-based initiative to reduce emissions from deforestation and forest degradation in Indonesia
- 2. To share Indonesia's forest-based climate change policies.
- 3. To obtain inputs from consumer and producer of ITTO's member countries on how to strengthen forest-based climate change policies and action plans in Indonesia.

### 4.2. The Expected Outcome

- 1. Improve knowledge base of REDD+ including policies, legislations, and initiatives at national and regional level regarding sustainable forest management and climate change mitigation.
- 2. Best practice methods to obtain the status of reference level/reference emission level from each type of tropical forest.
- 3. New understanding of the relationship between forest cover, deforestation, forest degradation, and emission reduction.

### 4.3. Key Issues and Challenges

- REDD+ presents significant opportunities not only to forest community, but also to improve national revenue through best practice of sustainable forest management.
- Sustainable forest management in relation to REDD+
- Climate change mitigation policies and forestry and action plans
- National Action Plan for Reducing GHG Emission from forestry sector

### 4.4. Meeting Summary

- The essence of REDD: Avoid forest degradation and deforestation, maintain carbon stock n conservation forest, and enhance carbon stock. The government of Indonesia is currently undertaking efforts to translate REDD into practice through the formulation of National Strategy for REDD+, establishing REL/EL (Reference Emission Level/Reference Level), National Forest Monitoring System, and the implementation of Safeguard Information System.
- The role and potential of forest in climate change: absorb CO2, Hold Solid C in terms of standing biomass, produce sustainable renewable biomass and provide renewable green products.
- Source of CO2 emission from forests: forest fire, illegal logging, overcutting, new development, new sites for agriculture products, and other land use changes.
- Relevant Policies: Reduction of GHG emission and at the same time promote a safe environment, prevent disasters, absorb workforce and increase state's and community's revenues.
- Enhancement of productivity and efficient production of agriculture on peat lands.
- Suppress the rate of forest deforestation and degradation to reduce GHG emission.
- Increase planting to increase GHG absorption and increase efforts to secure forest areas from fire and illegal logging and apply sustainable forest management.
- Business as usual projection versus non-BAU in REDD+

### 4.5. Recommendations

• Establish safeguard policies to ensure that biodiversity, tenure system, and traditional knowledge will be maintained within REDD+ program.

- Harmonize policy among sectors and level while anticipating population growth and economic development.
- Improve monitoring, transparency, and strengthen governance in implementing sustainable forest management.
- Create more access to carbon market, especially for developing countries, to maximize REDD+ objectives.
- Increase communication and dialogue among stakeholders, parties in the region exercising REDD+ to share lessons learned and best practices.
- Improve support, both capacity and financial, from donor countries to accelerate the implementation of sustainable forest management and climate change mitigation.

Jakarta, May 10 – 11, 2012

### **ANNEXES**

- A. Agenda of the meeting
- B. Speeches of ITTO and Indonesia's Ministry of Forestry
- C. Meeting's Wrap up and Recommendation
- D. Minutes of Meeting
- E. List of Participants
- F. Presentations (Indonesia, India, and Korea)
- G. Photographs documentation





Jakarta, May 10 – 11, 2012

### **ANNEXES**

### A. AGENDA OF THE MEETING





Jakarta, May 10 – 11, 2012

### AGENDA First Day (May 10, 2012)

Time	Activity	Presenters	Remarks
08.30 - 09.00	Participants' registration		
09.00 – 09.30	Remark speech     Keynote speech and opening of the meeting	Dr. Steven Johnson (ITTO's representative)      DG-Forest Business Mgt	
09.30 - 10.00	Coffe break & press conference		
10.00 – 11.40	Eirst session (Indonesian presentation):     a. Indonesia's perspective on the global climate change mitigation: forestry sector     b. Indonesia's National Action Plans for reducing green house gases emissions     c. Climate Change & Forestry: Indonesia's Policy within Regional and Global Challenges  d. National Strategy for REDD+ in Indonesia  e. Sustainable forest management in relation to REDD+	<ul> <li>a. Rahmat Witoelar / Dr. Doddy Sukadri (National Council for Climate Change)</li> <li>b. Dr. Basah Hernowo (National Planning Agency)</li> <li>c. Dr. Yetti Rusli (Senior Advisor to the Minister of Forestry on Environment and Climate Change)</li> <li>d. Dr. Hadi Daryanto / Dr. Nur Masripatin (Indonesia Ministry of Forestry)</li> <li>e. Dr. Rizaldi Boer (International Expert Bogor AgriculturalUniversity)</li> </ul>	Facilitator:     Dr. Achmad Fauzi (Senior Research Scientist)  Simultan presentation of 20 minutes each followed by a panel discussion
11.40 – 13.00	Discussion		
13.00 – 14.00	Lunch Break		
14.00 – 15.40	Second Session (Foreign Country Presentation):  Climate Change Policies of Forestry Sector in Korea  Forest-based Climate Change Policies and Action Plans	<ul> <li>Song, Kyong Ho (Korea Forest Service)</li> <li>N. C. Saravanan (Ministry of Environment &amp; Forest, India)</li> </ul>	Facilitator: Dr. Sunaryo (Indonesia Ministry of Forestry)  Simultan presentation of 20 minutes each followed by a panel discussion
15.40 – 16.40			
16.40 – 17.10			Facilitator: Dr. Tony Suhartono (Indonesia Ministry of Forestry)
17.10 – 17.30	Closing of the meeting		DG of Forestry Business Mgt
17.30 – 19.30	Time Break		
19.30 – 21.30	Hospitality dinner for all participants		Indonesia Ministry of Forestry

Jakarta, May 10 – 11, 2012

### AGENDA Second Day (May 11, 2012)

Time	Activity	Remarks
06.00 - 06.30	Breakfast time	
06.45 - 07.00	Field trip preparation on the lobby	Indonesia MoF
07.00 – 09.00	to <b>KPWN – PURWAKARTA</b> (Community-based Plantation)	Indonesia MoF
09.00 – 10.00	• Site 1: Cinangka Village	KPWN
10.15 – 10.30	• Site 2: Cikopo Village	KPWN
10.30 – 11.00	to <b>PERUM PERHUTANI</b> (State-owned Forest Company)  • Site 1: APB (Seed Production Area)	PERUM PERHUTANI
11.00 – 11.30	• Site 2: Logyard	PERUM PERHUTANI
11.30 – 13.30	Site 3: Forest compartment 17  Lunch break & Friday Prayers for Moslem  Video show about environmental service from sustainable forest management in Bogor Forest management Unit and Kendal Forest management Unit  SFM products exhibition	PERUM PERHUTANI
13.30 – 13.45	Welcome note from Perhutani Unit III Management	PERUM PERHUTANI
13.45 – 14.15	Site 4: Hedge Orchard of Teak	PERUM PERHUTANI
14.15 – 15.00	Site 5: Teak Nursery	PERUM PERHUTANI
15.00 – 15.30	Site 6: Teak plantation of Age class II (KU II)/ Thinning	PERUM PERHUTANI
15.30 – 16.30	Site 7: Memorial Planting	PERUM PERHUTANI
16.30 – 18.30	Going back to Jakarta	Indonesia MoF

Jakarta, May 10 – 11, 2012

### **ANNEXES**

# B. SPEECHES OF ITTO AND INDONESIA'S MINISTRY OF FORESTRY





Jakarta, Indonesia, 10-11 May 2012

### Opening Speech Steven Johnson, ITTO

Representative of Indonesia's Ministry of Forestry, International participants, Representatives from Indonesian provinces, Ladies and gentlemen,

On behalf of ITTO, I would like to welcome you to this International Meeting on Forest-Based Climate Change Policies and Action Plans. This meeting is being convened under an ITTO-funded project called "Enhancing Forest Carbon Stocks to Reduce Emissions from Deforestation and Degradation through Sustainable Forest Management Initiatives in Indonesia" that has been implemented here over the last two years. The purpose of the workshop is to share the important results achieved by this project with both national and international partners, and to learn about related initiatives in other countries.

This Indonesian project was one of the first funded under ITTO's relatively new thematic program on Reducing Deforestation and Forest Degradation and Enhancing Ecosystem Services in Tropical Forests (REDDES). This program was established in 2009 to assist ITTO member countries to prepare for and participate in REDD+ initiatives and to promote sustainable management of and markets for forest ecosystem services, including carbon. This program has funded close to \$10 million worth of activities throughout the tropics over the past two years. ITTO considers this project in Indonesia especially important as it seeks to clearly demonstrate the important role that sustainable forest management, or SFM, can play in contributing to REDD+ objectives.

Although it may seem obvious to most of us, the relevance of SFM to REDD+ is still a matter of contention in some quarters, and some parties are actively working against its inclusion in any funding mechanism for REDD+ that may arise from on-going international negotiation processes. ITTO's position is that selective harvesting using techniques like reduced impact logging, buffer strips, wise road and landing construction, etc (ie, SFM) will leave forests much more capable to offer all of their many goods and services in perpetuity than unsustainable and/or illegal forestry. Many of those questioning the role of SFM in contributing to REDD+ objectives seem to think that the alternative is conservation in well-managed parks that people are somehow kept away from. Our experience is that this viewpoint is naïve at best and potentially dangerous for the future of both REDD+ and tropical forests. Our experience is that forests will continue to be used as a source of development and employment by most countries in the tropics, regardless of whatever international schemes are developed to help protect them. We therefore believe it is essential that for schemes like REDD+ to succeed at a large scale, they need to recognize all activities that have positive impacts on keeping forests standing, including SFM for extractive uses like timber.

This is why this project and this meeting are so important. Most of you are aware that Indonesia has been one of the countries undertaking the most work on REDD+ preparations, through a range of internationally funded projects and through national initiatives. Work under this project has helped to establish baselines for the carbon contributions of SFM as compared to "business as usual", whether that be unsustainable logging operations, conversion to other land uses like oil palm, or other activities like mining. The project has also allowed the vast and growing body of work being carried out in Indonesia in relation to REDD+ to be compiled, analyzed and disseminated in a series of reports, some of which you will hear more about today.

Annex B

There is no doubt that REDD+ holds out significant opportunities for forests and forestry in tropical countries. The sums of money being talked about, if they materialize, are truly staggering. However, if these funds are simply directed to forest conservation as some parties wish, ignoring the economic and development realities that exist in most countries, the scheme will never reach its potential for arresting forest destruction and degradation. ITTO believes this Indonesian project, together with similar initiatives underway in other countries, forms the best approach possible to assembling irrefutable evidence of the benefits of SFM in maintaining and improving carbon balances along with the many other goods and ecosystem services provided by forests. We are therefore proud to be supporting Indonesia in these efforts, the results of which will be disseminated both nationally and internationally.

I will close my brief statement by thanking once again the Ministry of Forestry and my good friends who have overseen this project over the past two years. They have arranged an excellent program for us, including invigorating discussions today, a dinner this evening and a field trip tomorrow to see some of the issues we will discuss in practice. I look forward to sharing in all of these activities with all of you over the next two days.

Thank you.

#### OPENING SPEECH

Ву

### SENIOR ADVISER TO THE MINISTER OF FORESTRY On behalf of **DIRECTOR GENERAL, FORESTRY BUSINESS MANAGEMENT**

### The International Meeting On Forest Based **Climate Change Policies And Action Plan**

Indonesia's Ministry of Forestry-ITTO Project RED-PD Rev.2(F): Enhancing Forest Carbon Stock to Reduce Emission from Deforestation and Degradation through SFM initiatives in Indonesia

Honourable ITTO Representatives, Dr. Steve Johnson, Distinguished participants from respective Embassy in Jakarta, Distiungished participants from ASEAN member countries, India and Korea, Distinguished invitees Ladies and Gentlemen,

Assalamu'alaikum Warakhmatullahi Wabarakatuh.

I on behalf of the Ministry of Forestry of Indonesia would like to express my gratitude and welcome you all distinguish guests and participants to Jakarta, especially those participants from the neighboring countries such as Brunei Darussalam, Cambodia, Lao PDR, Malaysia, Myanmar, the Philippines, as well as those participants from the north and the east; India, Korea and I am pleased to have this opportunity to address this important meeting.

Allow me also to extend my sincere appreciation to the ITTO and the donor countries, Government of Japan, Norway, Switzerland and the US for their support to the ITTO Project RED-PD 007 Rev.2(F): Enhancing Forest Carbon Stock to Reduce Emission from Deforestation and Degradation through SFM initiatives in Indonesia that make this meeting possible.

This event is very important to all of us particularly to Indonesia and the ASEAN countries in implementing the best efforts to reach national commitment to reduce Green House Gas emission through the scheme of reducing emissions from deforestation and forest degradation; and the role of conservation, sustainable management of forests and enhancement of forest carbon stocks in developing countries as stated on Bali action Plan article 1.b.iii, and on Copenhagen Accord we named it as REDD+.

### Distinguished participants, Ladies and Gentlemen:

As you might be all aware, the Indonesian Government is committed to reduce its emission by 26% up to 41% by 2020. The significant part of emission reduction will be achieved through reducing deforestation and forest degradation, conversion of natural forests; promotion of sustainable forest management, and rehabilitation of degraded forests, conservation and enhancement of carbon stock. The REDD+ policies has been laid out and integrated within the national strategic development plan which emphasize on sustainable and low carbon policy. The latest policy support for climate change has been set up on the Presidential Decrees no 61/2011 on National Action Plan for GHG Reducing Emission, and the Presidential Decrees no 71/2011 on GHG Inventory System.

### Ladies and Gentlemen:

As one of the initiator, since the UNFCCC COP 13, 2007 in Bali (Bali Action Plan), Indonesia has laid out a number of policies and programs related to REDD+. At the present Indonesia has smoothly passed the REDD+ preparation and we are at the stage of READINES. We are aware that there might be problems occuring here and there relating to the process of REDD+ exercises. However, with the firm of national policy, supports from relevant sectors at national level as well as partnership and supports from donor countries and international institutions, and the share of lesson learned like we are doing it here, we convince that our forests and climate change or REDD+ programme and activities are in the right track.

### Ladies and Gentlemen:

As a country with the third largest tropical forests in the world, the implementation of sustainable forest management is an unavoidable. Our policy lay out of forest at the up most level so that it would serve as live support system for human being and the ecosystem. With that the production of both timber and non timber as well as ecosystem services, shall be sustained or even improve the quality. Forest policy should also address to improve substantially the community welfare, especially those living within and around the forests. To address the later, Indonesia has long underlined and implemented the program of community empowerment as stated in the national policy.

The Ministry of Forestry has adopted the national development principles, that is pro-growth, pro-poor, pro-job and pro-environment. To ensure these policies run appropriately, the governance principle of transparent, accountable, participation and FPIC for REDD+ Free Prior informed consent or PADIATAPA is inplace in forest area management. In addition, the outcomes of FLEGT and VPA programmes between EU and the Ministry of Forestry will bring very strong support to REDD+ readiness and the governance.

### Ladies and Gentlemen,

Governance in the context of REDD+ in UNFCCC also involves safeguard for the conservation of biodiversity, customary and local communities. The need for transparent and effective governance with full participation of all stakeholders is a challenge in the implementation of REDD+.

The Initiatives for improving forest governance in the context of REDD+ need to be maintained, should become one of the reference in improving the legal and regulatory framework in the forestry sector.

### Ladies and Gentlemen:

I welcome the collaborative initiative between the Indonesian Government and the ITTO. I hope there will be concrete and constructive results in the form of recommendation for all ITTO's country members, consuming and producing countries, for the forest based climate change policies and action plan and the improvement of the forest governance system and the national strategy. I do have a special hope to the ITTO Head Quarter which could be a host to build deep understanding of the forest roles on mitigating climate change as well as coping and adapt the impact of climate change among country members. I hope that this meeting can proceed productively and that the participants would obtain lessons and information, in implementing the REDD+ which at the end maintain the sustainability of our forests, and safe the world from climate change catastrophe.

These are the points and expectations that I wish to share with you on this occasion.

On that note, I now would like to take the privilege to officially declare the International Meeting on Forest Based Climate Change Policies and Action Plan officially open.

### Thank you

Wassalammu'alaikum Warahmatullahi Wabarakatuh.

Jakarta, May 10 – 11, 2012

### **ANNEXES**

# C. MEETING'S WRAP UP AND RECOMMENDATION





### INDONESIA'S MINISTRY OF FORESTRY INTERNATIONAL TROPICAL TIMBER ORGANIZATION

Jakarta, May 10 2012

### WRAP UP & RECOMMENDATIONS

The ITTO project [RED-PD 007/09. Rev. 2 (F)] of Enhancing Forest Carbon Stock to Reduce Emissions from Deforestation and Degradation through Sustainable Forest Management Initiatives in Indonesia has been implemented for almost two years. The project which started in August of 2010 was mainly [aims] to assist Indonesia to exercise the REDD+ implementation and to share best practice of sustainable forest management and markets for forest ecosystem services including carbon, as well as lesson learned to other ITTO member countries. The project is funded by ITTO donor countries: Japan, Switzerland, USA, and Norway.

### **Objectives**

- 1. To share information based upon study on sustainable forest management for a fores-based initiative to reduce emissions from deforestation and forest degradation in Indonesia
- 2. To share Indonesia's forest-based climate change policies.
- 3. To obtain inputs from consumer and producer of ITTO's member countries on how to strengthen forest-based climate change policies and action plans in Indonesia.

### **Participants**

The participants of the meeting are representatives of relevant agencies from neighboring countries such as India, Malaysia, Cambodia, The Philippines, Laos, South Korea, and Myamar as well as 90 participants from relevant agencies in Indonesia. In addition, the ITTO representative was also present and delivered a keynote speech to the meeting.

### The Expected Outcome

- 1. Improve knowledge base of REDD+ including policies, legislations, and initiatives at national and regional level regarding sustainable forest management and climate change mitigation.
- 2. Best practice methods to obtain the status of reference level/reference emission level from each type of tropical forest.
- 3. New understanding of the relationship between forest cover, deforestation, forest degradation, and emission reduction.

### **Key Issues and Challenges**

- REDD+ presents significant opportunities not only to forest community, but also to improve national revenue through best practice of sustainable forest management.
- Sustainable forest management in relation to REDD+
- Climate change mitigation policies and forestry and action plans
- National Action Plan for Reducing GHG Emission from forestry sector

### **Summary of Meeting**

- The essence of REDD+: Avoid forest degradation and deforestation, maintain carbon stock n
  conservation forest, and enhance carbon stock. The government of Indonesia is currently
  undertaking efforts to translate REDD+ into practice through the formulation of National
  Strategy for REDD+, establishing REL/EL (Reference Emission Level/Reference Level),
  National Forest Monitoring System, and the implementation of Safeguard Information
  System.
- The role and potential of forest in climate change: absorb CO2, Hold Solid C in terms of standing biomass, produce sustainable renewable biomass and provide renewable green products.
- Source of CO2 emission from forests: forest fire, illegal logging, overcutting, new development, new sites for agriculture products, and other land use changes.
- Relevant Policies: Reduction of GHG emission and at the same time promote a safe environment, prevent disasters, absorb workforce and increase state's and community's revenues.
- Enhancement of productivity and efficient production of agriculture on peat lands.
- Suppress the rate of forest deforestation and degradation to reduce GHG emission.
- Increase planting to increase GHG absorption and increase efforts to secure forest areas from fire and illegal logging and apply sustainable forest management.
- Business as usual projection versus non-BAU in REDD+

### Recommendations

- Establish safeguard policies to ensure that biodiversity, tenure system, and traditional knowledge will be maintained within REDD+ program.
- Harmonize policy among sectors and level while anticipating population growth and economic development.
- Improve monitoring, transparency, and strengthen governance in implementing sustainable forest management.
- Create more access to carbon market, especially for developing countries, to maximize REDD+ objectives.
- Increase communication and dialogue among stakeholders, parties in the region exercising REDD+ to share lessons learned and best practices.
- Improve support, both capacity and financial, from donor countries to accelerate the implementation of sustainable forest management and climate change mitigation.

Jakarta, May 10 – 11, 2012

### **ANNEXES**

### D. MINUTES OF MEETING





### INDONESIA'S MINISTRY OF FORESTRY INTERNATIONAL TROPICAL TIMBER ORGANIZATION

Jakarta, May 10 2012

### **MINUTES of MEETING**

### **OPENING REMARKS**

SUBJECT, SPEAKER	DESCRIPTION / KEY POINTS	
Opening Remarks, Steven Johnson (ITTO)	Welcomes participants of the meeting.	
, ,	Purpose of workshop: Present results of project in both national and international forum.	
	Program established in 2010 to assist ITTO countries to promote sustainable management of forest ecosystem services; funded with 10 million USD of activities.	
	Parties work to fight against REDD+ project.	
	ITTO's position: Forest will continue to be source of development. Therefore it is important for REDD + to be successful.	
	Indonesia is undertaking a vast body of work in REDD + through a range of projects and international aid, to establish baseline of BAU.	
	REDD +: Significant opportunities. However, only directed to forest conservation but ignores economic realities in communities. ITTO believes that this project with other initiatives form the best way possible in maintaining and improving carbon balances and ecosystem services provided by forests.	
	The results of this project will be disseminated nationally and internationally.	

SUBJECT, SPEAKER	DESCRIPTION / KEY POINTS
Opening Remarks, DR. Yeti Rusli (MoF)  On behalf of Ministry of Forestry, expresses gratitude and we national and international participants to Jakarta. Extends appreciation to ITTO and donor countries.	
	States that this event is important in implementing national effort in achieving national commitment to reduce carbon emission through REDD + as stated in Bali Action Plan.
	Government of Indonesia is committed to reduce emission by 26% to 41% by 2025. Through promotion of sustainable forest management, and

conservation and enhancement of forest carbon stock. Development Plan emphasizes sustainable and low-carbon.

Related regulations: Perpres 51&71 on RAN GRK.

Support from relevant parties and support from international institutions and donor countries are sufficient to fulfill commitment.

Forest policy must promote sustainability and community empowerment.

MoF -> supports pro-growth, pro-poor, pro-job, and pro-environment. Government's principle: transparency, accountability, and participation in REDD +.

Governancein the context of REDD + : safeguards for conservation and empowerment of local communities and transparency. This is a challenge.

Welcomes the collaborative initiative between the Indonesian Government and ITTO; expects productive results in the form of recommendations.

Special hope for ITTO headquarter: to assist in coping and adapt to impact of climate change, and help mitigate. ITTO – International Tropical Timber Organization. Business of timber -> must maintain CO2 cycle and produce green products. Needs to be scaled up together among member countries.

Hopes this meeting to proceed productively.

Officially declares the Meeting open.

### **SESSION I**

### Moderator: Dr. Ahmad Fauzi - Forest Research Institute, MoF

SUBJECT, SPEAKER	DESCRIPTION / KEY POINTS
Indonesia's	Subject: Indonesia's Perspective on Global Climate Change Mitigation,
Perspective on	especially on Forestry Sector.
Climate Change	
Mitigation in Forestry	Forestry is part of global carbon emission, more or less contributes to
Sector,	20%.
Doddy Sukadri	
	Statistics: IPCC 4 <sup>th</sup> Assessment Report showing contribution of countries to global emission. Another data source: IWR (German Research Institute) showing emission trend; biggest emitters: China and USA. China has doubled its emission over the past 18 years. Indonesia: ranked 19 <sup>th</sup> top emittter.  Emission rate: linked to economy and population. Bloc division: 51% of
	global emission comes from Annex I countries, with 75% of global GDP.

G77: only 19% of global GDP but contributes to 49% of emission.

Non-annex I countries (China, Brazil, India, Africa). China: 20% of global population, 21% emission. OPEC countries: 5% population, 6% emission.

McKenzie Study: 14 Gigaton must be reduced to avoid catastrophic impacts of climate change by 2020 (world temperature: not exceeding 2 centigrade).

REDD+: A mitigation Action.

Milestones:

1992: Rio Summit, UNFCCC

1995: First COP Meeting.

1997: Signing of Kyoto Protocol (First Commitment Period for Annex countries to reduce emission by 5%)

2005: COP 11 / MOP 1 RED

2007: Bali Action Plan (REDD+) shared vision *adaptation, mitigation,* 

financing

2009: Copenhagen Accord 2010: Cancun Agreement

2011: Durban Platform, (Second Commitment Period)

2012: Doha

2014: Intergovernmental Panel on Climate Change Assessment Report 4

Principle of common but differentiated responsibility.

Government of Indonesia: translates REDD + into practice.

Essence of REDD + : Avoid forest degradation and deforestation, maintain carbon stock in conservation forest, enhance carbon stock -> SFM: Sustainable forest, community welfare -> SFM Plus, Net Sink / Balance: Sustainable forest, Community Welfare, Emission Reduction + Biodiversity + PES + Economic Growth

International Negotiations on REDD +

**REDD+ Work Programme:** 

- 1. National Strategy / National Action Plan: to implement REDD + from planning to implementation.
- 2. REL (Reference Emission Level)
- 3. National Forest Monitoring System: MRV.
- 4. Safeguard Information System.

The Way Forward for Indonesia:

The country is going towards "Low Carbon Development Path"

Conclusion: Holistic approach in which economy and low emission can go hand in hand.

CO2 Mitigation and Adaptation

**Economic Development** 

Institutional enablers to achieve the previous two.

# **SUBJECT, SPEAKER** Climate Change and Forestry: Indonesia's **Policy Within** Regional and Global Challenges, DR. Yetti Rusli Trees/Forest and GHG CO2 Cycle Planting trees: absorbing CO2 steel, etc.) LULUCF and Forestry. Sinks 2.6 GtC/yr Sources 1.6 GtC/yr Green Economy. UNEP 2011 Publication: transition to green economy from forestry

### **DESCRIPTION / KEY POINTS**

Purpose: ITTO project in Indonesia. "Enhancing Forest Carbon Stocks to Reduce Emission from Deforestation and Degradation through Sustainable Forest Management (SFM) Initiative in Indonesia.

Objective: Promote SFM as option for forest based climate change mitigation to reduce emission from and by tropical forest.

Project Activities: Data Collection, Publication

Question: Is forest a remedy for climate change or a problem? Many still misunderstand the role of forest in climate change.

Managing forest: Holding Solid C in terms of standing biomass.

Produce Sustainable Renewable Biomass: absorbs CO2 continuously; providing renewable green products - holding solid C and replace/substitute high CO2 products compared to coal, oil, cement,

Let us think positively about forest and find solution to climate change.

Almost 77% of CO2 come from using energy power. Only 18% from

FAO Data: At the global level, Forests' role in global carbon:1650 Gigaton more than twice the carbon as in the atmosphere.

- REDD+ regime may be the best current opportunity to facilitate
- Investing 0.03% of GDP between 2011-2050 to manage forest and private investment for deforestation -> 20% increase value added in forest industry compared to BAU

COP 13, the Bali Action Plan states (1.1.b.iii): "Policy approaches and positive incentives on issues relating to reducing emissions from deforestation and forest degradation in developing countries; and the role of conservation, sustainable management of forests and enhancement of forest carbon stocks in developing countries". ... REDD+

Cancun, the UNFCCC COP Decision 1/CP.16 recommendations: encouraging developing country Parties to contribute to greenhouse gas mitigation actions in the forest sector by undertaking REDD-plus activities

### **NATIONAL REGULATIONS**

Law No. 6, 1994 on Ratification of UNFCCC Law No. 17 of 2004, Ratification of Kyoto Protocol to UNFCCC Perpres 10,2010 on Moratorium on New Licenses Presidential Regulation No. 61/2011 NAP GHG Emission Reduction Presidential Regulation No. 71/2011 GHG Inventory and MRV

Indonesia Susatainable Forest Management.

Conservation Forest - Production Forest - Protected Forest - Community Forest.

Carbon as a new commodity: biomass renewable energy.

We should improve maps, remote sensing/satelite image, ground check, inovation, silviculture technology, and new economic analysis.

#### What Indonesia has done:

Worst condition of Indonesian Forest (1996-2000) with 4 million hectare / year of deforestation rate. Reasons: Economic crisis, El Nino.

2009 deforestation rate: 0.45 million hectare/year.

Underlines that understanding the source of CO2 emission from forests:

- Forest Fire
- Encrougment, illegal logging, over cutting, etc.
- New development of district, new sites for agriculture products, and other land use changes (Indonesia's palm oil land site from forest only 4.8 m ha out of 136 m ha of forest)
- \*Emission from forest is carbon neutral\*

As developing countries, we need to develop. However, we should maintain to achieve target of emission reduction.

In order to have significant result from forestry in mitigation and adaptation, we need to consider: IPCC guideline in 2006 does not recognize harvested wood products (still missing from many models).

We must work together to absorb CO2, plant more trees, etc.

Opportunities through Voluntary Market: American Carbon Registry is currently setting up mechanisms on carbon market. New methodology to be released in summer 2012.

Examples: urban trees planting, supporting insitution is the government. We can start domestically and find a market, on a small-scale.

Transition: Forestry under window Biomass Energy. Wood pellet, biomethanol

Indonesia's Innovation: Siviculture Intensive for National Forest Regeneration to improve CO2 Sequestration.

Conclusion ITTO Member Countries, consisting of Developed, Growing Economy, and Developing Countries should work together in promoting SFM-Based tropical timber, absorbing CO2, Transforming CO2 into Solid Carbon -> Green Products -> GREEN ECONOMY.

### **DESCRIPTION / KEY POINTS SUBJECT, SPEAKER** How to Achieve the 26% commitment while at the same time Indonesia Indonesia's National **Action Plan for** has to grow its economy? Reducing GHG Sectors that contribute highly to emission: Forestry and Peat Land, Agriculture, Energy and Transportation, Industry, Waste. Manage the 5 Emission, Basah Hernowo sectors to achieve the emission reduction. (BAPPENAS) Regulations: Presidential Regulation No. 61/2011 NAP GHG Emission Reduction Presidential Regulation No. 71/2011 GHG Inventory and MRV Scenario to achieve by 2020: Dealing with BAU and action plans to achieve target. Projected: 60% emission reduction can come from managing forestry and peat land. However, this is not easy because our forest area is over 130 m ha, and most of them are not institutionally managed. Target of Indonesian Emission Reduction: From Forestry: 0.672 Gt of CO2e. Government intervention and private sector participation to reduce emission. **Policies for Forestry and Peat Land:** Reduce GHG while promoting safe environment, prevent disasters, absorb workforce and increase state and community revenue Management of marsh water system and network n marsh area Maintenance of marsh reclamation network including peat lands Enhance productivity and efficient production of agriculture on peat lands with lowest emission and absorb CO2 optimally Suppress rate of forest deforestation (planned) and degradation. 40 m ha of production forest Increase effor to secure forest from fire and illegal logging Land management: Indonesia has 60k ha of peat land, mostly in remote areas with minimum infrastructure. **Core Activities until 2014:** - FMU (Forest Management Unit) - Planning for forest area utilization and business improvement - Development of utilization of environmental services - Inauguration of forest areas - Improvement rehabilitation, operation and maintenance of marsh reclamation network (including peat lands) - Management of peat lands for sustainable agriculture. \*stakeholders to manage forest and peat land areas\* **Implementing NAP on Emission Reduction** Challenges: limited capacity, capital, technology, etc. Start-up: Policy and regulatory framework, discussions on local level. Synnergy between RAN and RAD GRK. RAN GRK in 5 sectors, to develop Regional Action Plan. Guideline in Formulating RAD GRK -> we can harmonize central and local programs.

### **Principles in formulating RAD GRK**

Reflects provincial development strategy and capacity in terms of GHG emission reduction (how much each region can contribute). Example: discussion in Banten Province (big steel industry, limited forest area).

### RAD GRK:

- Source and Characteristics of GHG Emission
- -BAU Bseline GHG Emission
- Proposed Mitigation AP
- Priority Scale of AP
- Funding

### Challenges and Improvement:

Limited capacity of government officials, technology Government officials will be trained to formulate provincial baseline Coordination

### **Combining RAN & RAD GRK with National Planning Documents**

Harmonizing activities and programs on the central level.

FMU is significant as tools and implementors of strategies in the forest and peat land sector. Challenge: establishing 600 FMUs effectively.

Final remarks: expects a more detailed discussion in this meeting to achieve solution.

SUBJECT, SPEAKER	DESCRIPTION / KEY POINTS
National Strategy for	Stresses that REDD is still new in the international regime; all countries
REDD + in Indonesia,	still in the process of 'learning'.
(MoF)	
	*Putting REDD + in the context of national development*
	Indonesia: island country, vulnerable to impact of climate change, population 230 m, prediction in 2030 50% population in production age,
	located in ring of fire – disaster risk, fertile soil and vast mineral
	resources, forest area 70% of country's land area.
	Challenge: paradox of emission reduction and development.
	National development objectives:
	Social – reducing povery to below 10% in 2014 and reduce unemployment to 5% in 2014.
	Environment – Reduce GHG emission by 26-41% by 2020
	Economy – 5% growth of per capita income
	50% of global forest located in 5 countries. Indonesia plays important role in national and global context in terms of biodiversity conservation and ghg emission.
	Priority policy in forestry: strengthen legal status of forest area, forest rehabilitation and enhancement of carrying capacity, biodiversity

conservation, community empowerment, revitalization of forest utilization.

Indonesia targets emission reduction at 26 to 41%, whereas 60% comes from forestry sector. On the other hand, we are also targeting to increase timber production (plywood, timber,) by 6 to 7 seven times by 2030.

### Translating Scope of REDD+ in the National Strategy REDD + Indonesia

We need to be clear on how to define REDD+ Mechanism for Indonesia. Based on Bali and Cancun Agreement, activities:

- Reduce forest conversion.
- Reduce emission.
- Sustainable management of forest, as forest is not only habitat of flora and fauna but also traditional communities.
- Conserving carbon stock. Indonesia: Conservation forest, production is prohibited.
- Enhancement of carbon stock. Indonesia: reforestation schemes etc.

What we need: Safeguards, Technical Support, Methodological Aspects

### **REDD+ and RAN-GRK**

To note: some activities can be directly measured in terms of emission quantity but some cannot.

Indonesia is in the process of developing National Strategy for REDD+ since 2010, currently at the stage of formulating regulatory instrument. Dimensions: Climate Change, Forest Conservation, Economic Growth Overlap

### Legal Framework

REDD + Activities in Indonesia is not only under jurisdiction of MOF, \*recommends an agency to coordinate activities\*

### Strategic Programs

Sustainable resources management

### Shift in Paradigm

Strengthen governance
Empower local community
Campaign to safe Indonesia's forests

### **Engagement of Stakeholders**

Communication
Safeguards implementation
Benefit sharing, equity

### **CHALLENGING AREAS TO IMPLEMENT NATIONAL STRATEGY**

\*When our forest occupy the biggest part of our country land, the challenge is to harmonize policy among sectors and levels and anticipating population growth, and others. In addition, with autonomous governance system, the challenge is to coordinate and scale-up units from the smallest to the highest\*

Involvement of stakeholders
Lessons from Local experiences and address challenges
Select the most appropriate approach
Increase transparency
Review progress and continue dialogue among stakeholders

Closing Remarks
Many issues to be addressed for a succesful implementation of REDD+
National Strategy for REDD+ is still in the process of finalization
Steps: Scaling up, coordination

SUBJECT, SPEAKER	DESCRIPTION / KEY POINTS
Sustainable Forest	*It is our responsibility to manage forest (with or without REDD+) in
Management in	order to ensure sustainable production to meet future demand and
Relation to REDD+,	secure long-term development*
Rizaldi Boer (IPB)	
	Indonesia has been able to reduce deforestation in the last two decades.
	Highest deforestation rate is in production forest.
	Indonesia har andusted various intrintivas to income forcet
	Indonesia has conducted various initiatives to improve forest
	management. If the implementation of sustainable forest management under the framework of REDD + -> international recognition.
	dider the framework of REDD + -> international recognition.
	Elements of REDD + Framework: National Strategy, Reference Emission
	Level, Reference Level, National Forest Inventory System, MRV,
	Safeguard Information System.
	,
	Key Policies related to SFM under the framework of REDD +
	- Improve institutional system to manage forest resources through the
	establishment of FMU in all forest areas.
	Urgency: 40 m ha of forest area in Indonesia is unmanaged, no
	management system. Licensing to private sector is limited.
	Benefit: increase the success of land rehabilitation programs,
	accelerating implementation of community forest management.
	Establishment Planning: Strategic Plan of MoF 2010-2014 60 units in 5
	years. Estimated time projection: 25 years to establish 600 FMUs. Estimated cost: 2.7 billion USD. PRIORITY: ACCELERATION!
	- Introduce Mandatory Forest Certification System
	Mandatory for all permit holders in state forests, private forests,
	upstream and downstream wood industries.
	Purpose: to limit illegal trading of logs and push adopotion of
	management practices.
	Other mandatory certifications: ISPO for Palm Oil; Government
	Regulation of Protecting Atmospheric Function, where all entitites are
	obliged to have Envionmental Impact Assessment to assess level of
	GHG emission released from their business acitivities if environmental
	management is well implemented
	- Reduce dependency on natural forests through accelerating
	establshment of timber plantation on community and state lands
	*There is a need to restructure the regulations on forest ecosystem

restoration considering that (i) ecosystem restoration business is not profit-oriented business so that the treatment should be different from IUPHHKHA, (ii) IUPHHK-RE actually carry out governmnt obligation in restoring, conserving, and preserving forests that nearly have no beneficial products

- Reduce pressure on natural forest by optimizing the use of land and improving land productivity and community livelihood.

Scheme: Land swap policy and integration of community empowerment programs from various sector and private (CSR)

First step: change function from production to consevation forest.

Afterwards: Land swap.

Collaboration and Improvement programs.

- Issuing financing/incentive policies and development of financing system to support th four plans.

Incentive system for permit holders in handling land conflict problem and types of the incentive may vary depending on level of clinsflict Simplify process of getting permit and accessing fund from BLU-P3H Special Allocation Funds for conservation forest

#### **Development of Reference/Baseline**

Baseline is crucial to measure effectiveness of implemented policies. Establish Reference Emission Level (REL)

Required Baselines: reference for deforestation, forest degradation, sink enhancement

REL for each province. Historical-based emission -> there is a possibility to have difficulties in meeting target of emission reduction.

Baselines for Planned deforestation, unplanned deforestation, sink enhancement.

#### Potential Emission Reduction Established Government Efforts

#### **Certification System and National MRV**

National Authority to define REL for deforestation, degradation, sink enhancement

To quantify impact of emission reduction for purposes of reporting and national communication

#### **Development of Safeguard Information System**

**Responsible Institutions** 

Multi-stakeholder forums: handle complaints that may come up

#### Possible Development to Integrate MRV, SIS, and REDD+

Identify and adjust new indicators into the current certification system

#### **Concluding Remarks:**

GOI has developed strategies and action plans for SFM which will directly contribute to REDD +

#### **DISCUSSION SESSION**

#### **QUESTION /COMMENTS** RESPONSE(S) 1. Universitas Lampung: - In details, how will the government scale up - Promote programs and activities. Innovation carbon target efforts? and technology and apply them in the field. We - Regarding RAD GRK, How to increase local need investment, and to have investment we programs in which students from universities need a market. We must work together, between and other stakeholders can be directly developed and developing countries. (YR) involved? - Current certification is funded by APBN. - Small businesses cannot afford to get certification as it is quite costly. \*requests comments on this issue\* 2. The Philippines: - Why was deforestation rate very high during - Reasons include forest fire and El Nino. (DS) 1996-2000 and what did the government do - Some programs are already incorporated under to solve the problem? the Forestry Program. Some are financed with - In the national document, there is no government budget, some through bilateral and national plan to finance and where will multilateral funds. (N) research and development be placed? Will it - Research and Development need to be done to address the whole component, so it is not placed be in the same component with safeguard in a specific division. (N) 3. UGM: - Do we need specific strategy and approach - We are not only talking about technicality, but for a sustainable peat land and forest also economic and political issues. However, the management? Challenges: peat land heavier basics are simple: we have to agree with simple than terrestrial, recovery time is longer. things. (YR) 4. Ministry of Agriculture: - What is the key message ("tagline") that we - To promote sustainable forest management in can all understand? terms of climate change. (YR) - Many efforts have been conducted, but in order to get recognition, we must meet the 4 frameworks. We must set up baseline/reference, MRV. (RB) 5. Private Sector in Pulp and Paper Industry: - PES:Design concrete action that can provide 2005, we have brokered environmental service. (N) collaborated to avoid conversion of peat - MoF is currently coordinating a safeguard. We are trying to look at the instruments applied in swamp forest. Under the institutional arrangement to reach Indonesia and how they will be implemented. (N) local communities. - REDD + Communities in livelihood. Challenge is have implemented programs to jump starting accelerate programs of community further capacity building. empowerment in the area. For a company to be \*Requests clarification on PES\* recognized as REDD + activity: must have baseline and monitoring system. Purpose of certification: to standardize mechanisms. (RB)

#### 6. Provincial Forestry Service in Indonesia, Central Kalimantan

- Degradation is related to quality of forest whereas deforestation is related to area. Deforestation is not caused by forestry. Question: how can we stop
- National Strategy is not ready. As pilot province for REDD +, we have finalized our action plan and strategy.
- Disagrees

- Notes taken on comments. (YR)
- We have been blamed by the global community as tropical forest countries are required to do various things. However, climate change is a global issue and it is not the problem of a specific region or country. Therefore each country has equal responsibility to mitigate and adapt climate change. There is the principle of common but differentiated responsibility according to respectivecapacity. This implies that we have to contribute according to our own capacity. Stresses that this is a MORAL obligation, not political or economic. (DS)

Jakarta, May 10 – 11, 2012

### **ANNEXES**

#### **E. LIST OF PARTICIPANTS**





		Indonesia MoF - ITTO	0.		
		International Meeting on Forest-Based Climate Change Policies and Action Plans in Indonesia May 10 & 11, 2012 - Menara Peninsula Hotel, Jakarta	Policies and Action Plans in Indo sula Hotel. Jakarta	nesia	
		LIST OF PARTICIPANTS	TS		
No.	Name	Organization	Title	Email	Contact Number
1	Song Kyung-ho	Korest Forest Service of Republic of Korea	Deputy Director	songkh@forest.go.kr	+82-42-481-4088 +82-010-5667-8014
2	N. C. Saravanan	Ministry of Environment and Forest of India	Assistant Inspector General of Forest	ncifs@yahoo.co.in	+011-24364981 9968680801 (mobile)
3	Harry Yong	Forestry Department Peninsular Malaysia	Assistant Director of Forest Management Division	harry@forestry.gov.my	+603-26164488 (ext 517) +603-26925657
4	Hour Limchhun	Department of Forest Industry and International Cooperation, Forestry Administration of Cambodia	Deputy Director	hlimchhun@gmail.com	+855-17-365378
2	Mayumi Quintos-Natividad	Forest Management Bureau of Philippines	Chief Forest Management Specialist	mayquin@mozcom.com	+632-9262141
9	Khamphay Manivong	Department of Forestry Lao PDR	Deputy Director	khampay.dof@gmail.com	+856-21-215000 +856-20-55513138
7	Min Zaw Oo	Mandalay Division Forest Department, Ministry of Environmental Conservation and Forestry of Myanmar	Staff Officer of Forest Dept. Compound	minzaw8@gmail.com	+95-2-80162 (Off) +95-0947120223
8	Steve Johnson	International Tropical Timber Organization	Committee Manager/Project Manager	johnson@itto.int	
6	Barbara Lang	GIZ FORCLIME Forest and Climate Change Programme	Component Leader	barbara.lang@giz.de	+62-21-5720214
10	Gatot Moeryanto	GIZ FORCLIME Forest and Climate Change Programme	Senior Policy Adviser	gatot.moeryanto@giz.de	+62-21-5720214
11	Mr. Cho Jun Kuy	KIFC (Korea Indonesia Forestry Center)	Expert	solijun 2000 @gmail.com	
12	Mrs. Lee Young Ju	KIFC (Korea Indonesia Forestry Center)	Director Assistant	leejakarta@gmail.com	0816975631
13	Mr. Kim Won Ik	KIFC (Korea Indonesia Forestry Center)	Intern	jjang1234wi@gmail.com	081311364614
14	Mr. Jeon Chan Hong	Moorim Paper	Intern		081315310173
15	Ryu Jaeyong	Embassy of Korea	Intern	dbwodyd8n@nate.com	81311364613

		Indonesia MoF - ITTO	0.		
		International Meeting on Forest-Based Climate Change Policies and Action Plans in Indonesia May 10 & 11, 2012 - Menara Peninsula Hotel, Jakarta	Policies and Action Plans in Indo sula Hotel, Jakarta	nesia	
		LIST OF PARTICIPANTS	TS		
No.	Name	Organization	Title	Email	Contact Number
16	Yusuke Hibino	EMBASSY OF JAPAN	Forestry Attaché	yusuke.hibino@mofa.go.jp	021-31924308
17	Sugiatmo	Ministry of Environment of Indonesia	Technical Staff Under Assistant Deputy Minister for Adaptation of Climate Change	sugiatmo.klh@gmail.com	021-85904934
18	Andi Novianto	Coordinating Minister for the Economy	Deputy Assistant of Forestry		
19	Eko Wahyu Purnomo	Coordinating Minister for the Economy	Head Dept. of Forestry Conservation and Organization	epurnomo@ekon.go.id	021-3500901
20	Silvany A. Pasaribu	Indonesia Ministry of Foreign Affairs	Staff	silvany.pasaribu@kemlu.go.id silvany.a.pasaribu@gmail.com	021-3848626 ext. 5724
21	CP Munoz	Sinar Mas Forestry	Director		08121015748
22	Rizaldi Boer	Centre for Climate Risk and Opportunity Management in Southeast Asia and Pacific	Executive Director	rizaldiboer@gmail.com	0811117660
23	Prof. Dr. Bambang Herosaharjo	Fac. of Forestry, Bogor Agricultural University	Dean Fac. of Forestry	bhsaharjo@gmail.com	0251-8621677
24	Eny Faridah	Fac. of Forestry, Gajah Mada University	Vice Dean	enyfaridah@ugm.ac.id enyfaridah@yahoo.com	62-274-550541
25	Dr. Hj. Bainah Sari Dewi, S. Hut	Fac. Of Agriculture, Lampung Univ.	Lecturer	bainahsariwicaksono@yahoo.c om	081578383888
26	Fadjar Pambudhi	Forest Faculty, Mulawarman University	Dean Representative, Lecturer	fadjarpambudhi@yahoo.com	'0811546571
27	Duratma Momo	Provincial Forestry Service of East Kalimantan	Head Dept. of Forest Management	dmomo_smr@yahoo.co.id	'085247151961
28	Ir. Bihokda, M.Si	Provincial Forestry Service of Central Kalimantan	Head Dept. of Planning	bihokdahandea@yahoo.com	081352771323
29	Wellem Fonataba	Provincial Forestry Service of Papua	Head Dept. of Perlindungan dan Konservasi		082197784593
30	Ade John Moesieri	Provincial Forestry Service of Papua	Staff	moesieri _john10@γahoo.com	082197784593

		Indonesia MoF - ITTO	0.		
		International Meeting on Forest-Based Climate Change Policies and Action Plans in Indonesia May 10 & 11, 2012 - Menara Peninsula Hotel, Jakarta	Policies and Action Plans in Indo sula Hotel, Jakarta	onesia	
		LIST OF PARTICIPANTS	TTS T		
No.	Name	Organization	Title	Email	Contact Number
31	Saminuddin B. Tou	Provincial Forestry Service of Aceh Nangroe Darussalam	Head Dept. of Forestry Planology		0811680241
32	Adi Soeseno	Provincial Forestry Service of Central Kalimantan	Staff		081250975545
33	Patrich Frederich	Provincial Forestry Service of Central Sulawesi	Section Head		081341023770
34	Fredrik Suli	Provincial Forestry Service of Riau	Head of Provincial Forestry Service	fredriksuli8@gmail.com	
35	Syarifuddin	Production Forest Utilization Monitoring Center of District XIII - Samarinda, East Kalimantan Province	Head of Monitoring Center		081331963368
36	Sodik	Production Forest Utilization Monitoring Center of District XIII - Samarinda, East Kalimantan Province	Section Head		085250727476
37	Rudi Eko M.	Production Forest Utilization Monitoring Center of District III - Pekanbaru, Riau Province	Head of Monitoring Center	rudeko@gmail.com	0761-588170 081319206088
38	Jansen Tangketasik	Production Forest Utilization Monitoring Center of District XII - Palangkaraya, Centra Kalimantan Province	Head of Monitoring Center	jansen_57@yahoo.com	
39	Sri Murniningtyas	Indonesia Ministry of Forestry (MoF)			08119304451
40	Ir. Harianto, MSc	TNGGP National Park MoF/Project TFL-PD019/10 Rec 2 (M)	Project Coordinator	hari.bid3@gmail.com	+0263-512776
41	Djwa Hui Liang	PT. Sarpatim	Director	giskli_08@gmail.com	+62-21-530-6448
42	Dr. Gusti Hardiansyah	PT. Sari Bumi Kusuma	R & D Coordinator	gusti.hardiansyah@gmail.com	+0561-721866
43	Ir. A.A Malik	APKINDO (Indonesian Wood Panel Association)	Secretary General	sekretariat@apkindo.org	021-5711290
44	Doddy S	National Council of Climate Change of Indonesia (DNPI)	Researcher	dsukadri@yahoo.com	
45	Endah Suwarni	PERHUTANI JKt			08179021647

		Indonesia MoF - ITTO International Meeting on Forest-Based Climate Change Policies and Action Plans in Indonesia May 10 & 11, 2012 - Menara Peninsula Hotel, Jakarta	rO Policies and Action Plans in Indc sula Hotel, Jakarta	onesia	
		LIST OF PARTICIPANTS	ITS		
No.	Name	Organization	Title	Email	Contact Number
46	Ani Mardiastuti	Burung Indonesia	Chair of Board		0811111537
47	Yoppy Hidayat	Burung Indonesia/PT. REKI	Staff	y.hidayat@burung.org	081511432840
48	M. Muslich	PT. REKI	Program Officer	m.muslich@burung.org	
49	Dwiyana Hendrawati	LEI (Lembaga Ekolabel Indonesia/Indonesia Ecolabelling Agency)	Capacity Development Manager	yana@lei.or.id	0811112492
20	Chairil A. Siregar	FORDA	Researcher	siregarca@yahoo.co.id	
51	Ali Arsyad	KPWN	Ketua		08129220017
52	Neneng SM. Teguh	KLI Group	Manager	nst18@yahoo.com	08161493551
53	Basah Hernowo	BAPPENAS	Director		
54	Nur Hygiawati Rahaju	BAPPENAS	Head of Sub Department	nur.hrahayu@bappenas.go.id	08179915888
22	Esti D	АРНІ		edarmaningsih@yahoo.com	
26	Nana Suparna	АРНІ	KABID PAT		
57	Laksmi B	UN-REDD	NPM		08159208124
28	Purwoko	IAFCP			08129495959
29	Budi Kristiar	APKINDO (Indonesian Wood Panel Association)			
09	Bambang Winarto	ITTO RED-PD 007/09 Rev. 2 (F)	SFM Expert	bambangredd@gmail.com	081316747515

		Indonesia MoF - ITTO	TO		
		International Meeting on Forest-Based Climate Change Policies and Action Plans in Indonesia May 10 & 11, 2012 - Menara Peninsula Hotel, Jakarta	Policies and Action Plans in Indo Isula Hotel, Jakarta	nesia	
		LIST OF PARTICIPANTS	VTS		
No.	Name	Organization	Title	Email	Contact Number
61	Usman	ITTO RED-PD 007/09 Rev. 2 (F) / MoF	Project Coordinator	manus6900@gmail.com	
62	Lasmini	ITTO TFL-PD010/09 Rev. 1 (M)			
63	Gogod A. Cahyadi	Ministry of Forestry of Indonesia	Head of Sub Department		0811110694
64	Mintarjo	Directorate for Forest Use Planning and Enterprise Development, DG. Forest Utilization, Ministry of Forestry of Indonesia	Director		081373227848
65	Tri Meinartin	Foreign Affairs Partnership Department, Ministry of Forestry of Indonesia	Head of Sub Department of Technical II Foreign Affairs Partnership		
99	Nur Masripatin	Centre for Social Economy and Policy Research, Ministry of Forestry	Director		
29	lr. Dedi Haryadi, MSc	Biro of Planning, Secretary General of Ministry of Forestry	Head of Evaluation Department	ddharyadi70@yahoo.com	'08129244035
89	Dr. Ir. I. Nyoman Yuliarsana, M Agr Sc	Center for Regional Forestry Development Control III	Head of Center for Regional Forestry Development Control III		021-5739978
69	Bambang Sukahar	Forestry Training and Education (Pusdiklat)	Head of Training Implementation	sukaharb@yahoo.com	0251-8313622
70	Samsudi	Forestry Training and Education (Pusdiklat)	Trainer	samsudi.wi@gmai.com	08128065424
71	Arifah Prihartini	Forestry Training and Education (Pusdiklat)	Lecturer/Trainer	iriesimout@gmail.com	0251-8312841
72	Sondang Romauli S. S.Hut	Directorate PJLKKHL - DG. PHKA	Head of Section for Environment Services at Non TN & HL	sondang30@gmail.com	0251-832013
73	Ari Sylvia Febriyanti	DG of Planology, Ministry of Forestry of Indonesia	Head of Sub Department of Technical Co- operation	arrie_sf@yahoo.com	+021-5730193
74	Puri Puspita Sari	DG of Planology, Ministry of Forestry of Indonesia	Staff of Sub Department of Technical Co- operation	puriee_ksh38@yahoo.com	+021-5730193
75	Harianto	Directorate PJLKKHL - DG. PHKA			081326241078

		OTTI - Holonesia MoF - ITTO	01		
		International Meeting on Forest-Based Climate Change Policies and Action Plans in Indonesia May 10 & 11, 2012 - Menara Peninsula Hotel, Jakarta	Policies and Action Plans in Indo Isula Hotel, Jakarta	onesia	
		LIST OF PARTICIPANTS	NTS		
No.	Name	Organization	Title	Email	Contact Number
92	Djayawarman Alamprabu	Ministry of Agriculture of Indonesia		djayawarman@gmail.com	081286223206
77	Yetti Rusli	Ministry of Forestry of Indonesia	Environment and Climate Change Advisor to the Minister of Forestry of Indonesia		
78	Cardi Riswandi	Ministry of Environment of Indonesia			082167074088
79	Tonny Soehartono	Ministry of Forestry of Indonesia			08121001291
80	Pratikna	Biro of Planning, Secretary General of Ministry of Forestry			
81	Galih Raka M	Public Relation Center for Ministry of Forestry of Indonesia	Staf	galihrakamahingsa@yahoo.com	081378514107
82	Diah QK	DG. PHKA, Ministry of Forestry of Indonesia	Staff	diahgk@yahoo.com	
83	Irwan Instanto	Dit. BIKPHH, Ministry of Environment of Indonesia	Staf	irwan.instanto@yahoo.co.id	0817266440
84	Dwi Septi C.	BUHT, Ministry of Forestry of Indonesia	Staf		081395103165
85	Niken P	DG of Planology, Ministry of Forestry of Indonesia	Staf	niken.pramest@yahoo.com	081802734551
98	Nyoman Yuliarsa	Ministry of Forestry of Indonesia	Kapus	yuliarsana@cbn.net.id	081584579266
87	Andi Andriadi	Ministry of Forestry of Indonesia	Subbidang EV. PI	andi.andriadi@yahoo.com	
88	Gusti Eva. S.	DG. Forest Utilization, Ministry of Forestry of Indonesia		gustieka@yahoo.com	
88	Pratikno	Ministry of Forestry of Indonesia			081516271266
06	M. Awriya	Ministry of Forestry of Indonesia			

onesia		Email Contact Number		dithagunawan@gmail.com 0818192639	w.richma@yahoo.com 08156295238				081228249333	0818656246	08126552845	021-5730246	081385111299	lelly.adam@gmail.com	novianti.pamela@gmail.com	rmayangsari@gmail.com 081585833306	
TO Policies and Action Plans in Indo sula Hotel, Jakarta	VTS	Title		Project Secretary	Project Secretary	Staff	Staff	Staff	Staff	Staff	Staff	Staff	Staff	Staff	Staff	Project Secretary	
Indonesia MoF - ITTO International Meeting on Forest-Based Climate Change Policies and Action Plans in Indonesia May 10 & 11, 2012 - Menara Peninsula Hotel, Jakarta	LIST OF PARTICIPANTS	Organization	Ministry of Forestry of Indonesia	ITTO TFL-PD010/09 Rev. 1 (M)	ITTO PD 396/06 Rev. 2 (F)	Foreign Affairs Partnership Department, Ministry of Forestry of Indonesia	Foreign Affairs Partnership Department, Ministry of Forestry of Indonesia	Foreign Affairs Partnership Department, Ministry of Forestry of Indonesia	Directorate for Forest Use Planning and Enterprise Development, DG. Forest Utilization, Ministry of Forestry of Indonesia	Directorate for Forest Use Planning and Enterprise Development, DG. Forest Utilization, Ministry of Forestry of Indonesia	Directorate for Forest Use Planning and Enterprise Development, DG. Forest Utilization, Ministry of Forestry of Indonesia	Directorate for Forest Use Planning and Enterprise Development, DG. Forest Utilization, Ministry of Forestry of Indonesia	Directorate for Forest Use Planning and Enterprise Development, DG. Forest Utilization, Ministry of Forestry of Indonesia	ITTO RED-PD 007/09 Rev. 2 (F)	ITTO RED-PD 007/09 Rev. 2 (F)	ITTO RED-PD 007/09 Rev. 2 (F)	
<u>u</u>			Name	Diah Utami	Ditha A.	Richma	Ratna Kusumawardhani	Dian K.	Wawan K.	Arlan	Dewi Madrim	Freddy Limbong	Mardiana	Tri Mulyanti	Lelly Ekasari	Novianti Pamela	Ricka Mayangsari
		No.	91	95	63	94	95	96	6	86	66	100	101	102	103	104	



Jakarta, May 10 – 11, 2012

#### **ANNEXES**

#### F. PRESENTATIONS





# ANNEXES F PRESENTATIONS

# Indonesia's Perspective on The Global Climate Change Mitigation: Forestry Sector

Rahmat Witoelar / Dr. Doddy Sukadri (National Council for Climate Change)



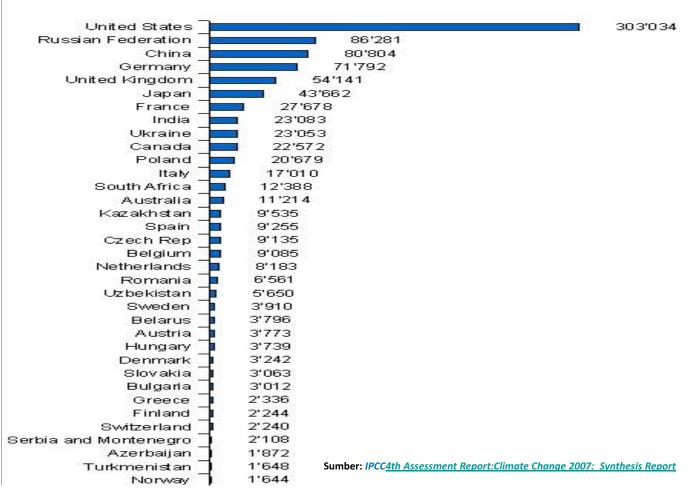




## **Global Carbon Emission**



#### Cumulative CO2 emissions 1900 - 2002



	Country	1990 CO <sub>2</sub> (Mill. t)	2008 CO <sub>2</sub> (Mill. t)	Change 1990-2008 (%)
1.	China	2452	6809.7	+178
2.	USA	5461	6369.8	+ 17
3.	Russia	2369	1687.6	- 29
4.	India	626	1408.5	+125
5.	Japan	1179	1391.5	+ 18
6.	Germany	1029	857.3	- 17
7.	South Korea	257	663.5	+ 158
8.	Canada	485	658.3	+ 44
9.	Great Britain	625	581.8	- 6
10.	Iran	199	513.5	sible
11.	Saudi-Arabia	242	490.7	incridio ars
12.	Italy	440	482.8	an in 18 year
13.	South Africa	329	, rati	ng last
14.	Mexiko	283	onstru	+ 62
15.	Brazil	a de	in rate 10	+ 79
16.	France	beelissi	ion ,	ng an incridible  the last 18 years  + 62  + 79  + 3  + 37  + 60  + 149
17.	Australia	emiss	381.6	+ 37
18.	Spain China	19	380.0	+ 60
19.	Indonesia :ncreas	151	376.7	+ 149
20.	Taiwan	136	340.0	ng an incridible the last 18 years + 62 + 79 + 3 + 37 + 60 + 149 + 150

## **Emission, Economy, and Population**

51% emission 75% GDP 19% population

42% emission 10% GDP 76% population





Annex I **G77** 

Source: NY Times, data: 2007

### Emission, economy, and population of Non-Annex I

21% emission; 6% GDP 20% population

**CHINA** 



3% emission; 2% GDP 13% population

**AFRICA** 







4% emission; 3% GDP 19% population RAINFOREST COALITION

1% emission; 1% GDP; 1% population **SMALL ISLAND STATES**  6% of emission; 2% GDP; 5% population

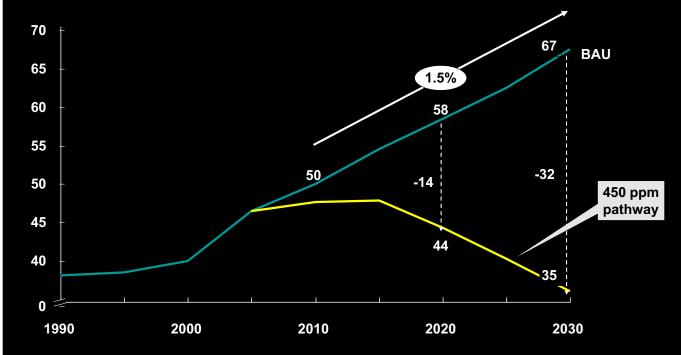






# Scientific evidents advise that substantial emission reduction is needed to avoid catastropic impacts of climate change

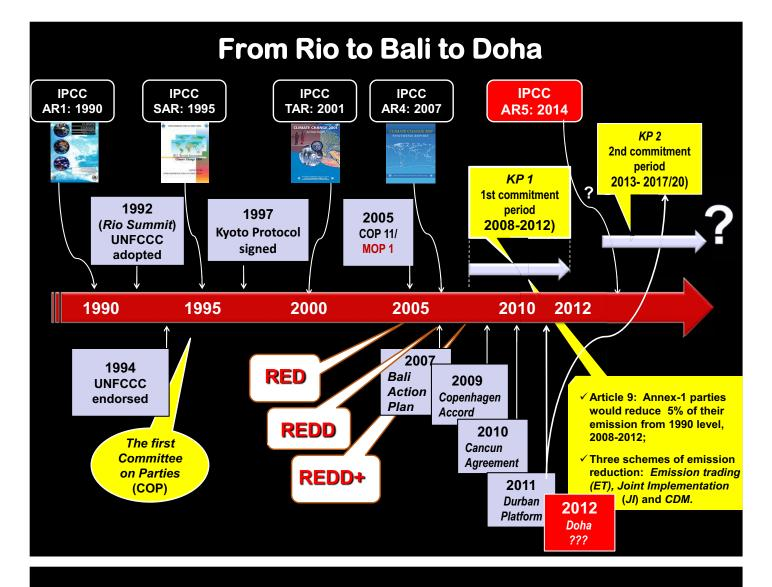
Global GRK emission, Gt CO2e per year



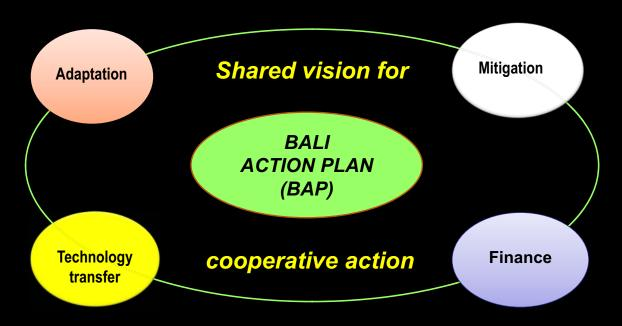
 450 ppm is a GHG treshold content in the atmosphere (with probability of 40–60%) to keep the temperature increase not to exceed 2°C

# **REDD+: A Mitigation Action**

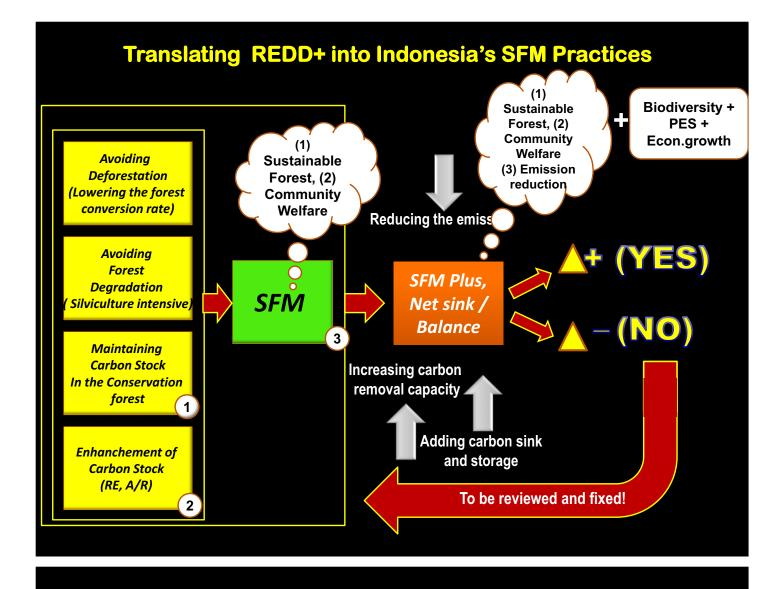




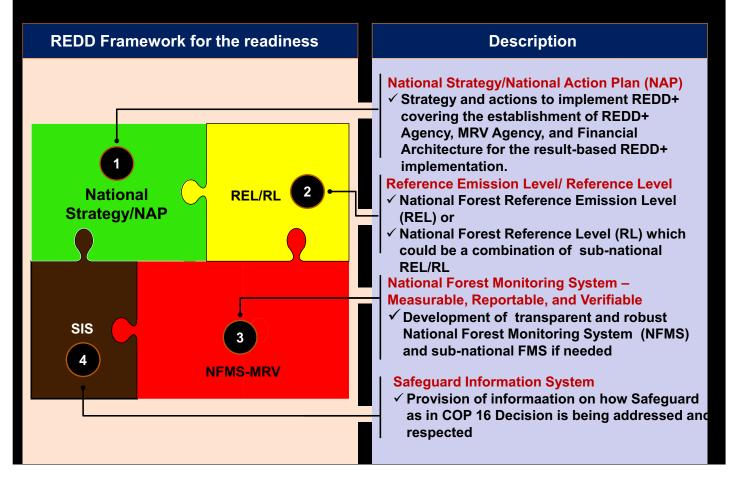
### The four building blocks of Bali Action Plan



- ✓ .....Each of the Party country responsibles to reduce GHG emission, taking into account the principle of CBDR (Common But Differentiated Responsibilities and Respective Capacities -CBDR).
- ✓ Developed countries have to take a lead in handling the climate change and its negative impacts



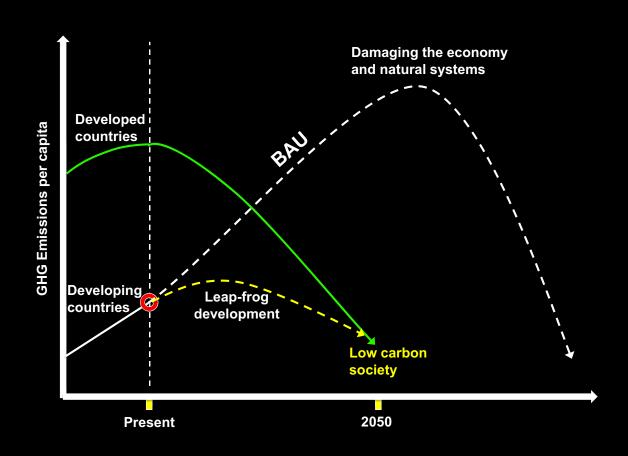




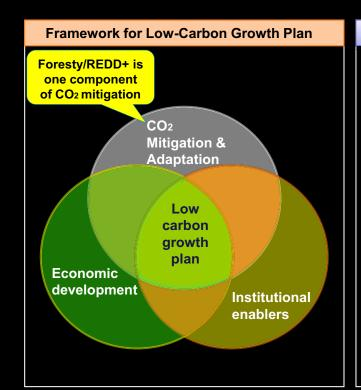
# The way forward



### **Low Carbon Development path**



# A holistic approach to low carbon growth is needed in which economic growth and CO2 mitigation go hand in hand



#### **Key elements**

#### **CO2 Mitigation and adaptation**

- Estimate the size of current and future emissions (including REDD+)
- Assess the technical abatement potential and feasibility, and implementation cost of individual mitigation initiatives

#### **Economic development**

- Analyse existing competitive strengths and weaknesses;
- Explore potential new sources of growth (requiring less carbon emissions)

#### **Institutional enablers**

- Develop strategy for critical enablers (e.g., monitoring and evaluation, spatial planning, community engagement)
- Estimate the total costs of realizing these opportunities.



# ANNEXES F PRESENTATIONS

# Indonesia's National Action Plans for Reducing Green House Gases Emissions

Dr. Basah Hernowo (Indonesia's National Planning Agency)







**Basah Hernowo** 

**Director for Forestry and Water Resource Conservation Ministry of National Development Planning/BAPPENAS** 

Presented on Forest-Based Climate Change Policies and Action Plans in Indonesia Jakarta, May 10, 2012







# NAP GHG Emission Reduction (RAN GRK)



### **Climate Change Mitigation**

The NAP for GHG Emission Reduction (RAN-GRK) is the workplan document for the implementation of activities to reduce GHG emission in accordance with the national development targets.

Commitment of Indonesia
in G-20 Pittsburgh and COP 15 2009
Reducing GHG emission by 2020

26%

26+15=41%

**Domestic Effort** 

Domestic Effort and International Support

Presidential Regulation No. 61/2011 NAP GHG Emission Reduction Presidential Regulation No. 71/2011 GHG Inventory and MRV



FORESTRY AND PEATLAND

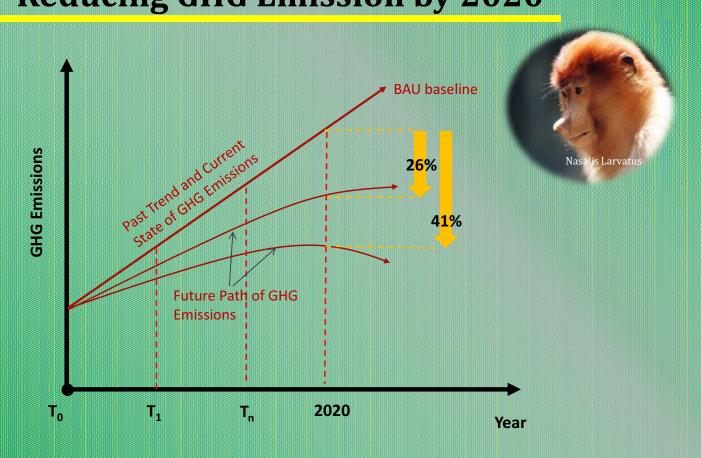
**AGRICULTURE** 

ENERGY AND TRANSPORTATION

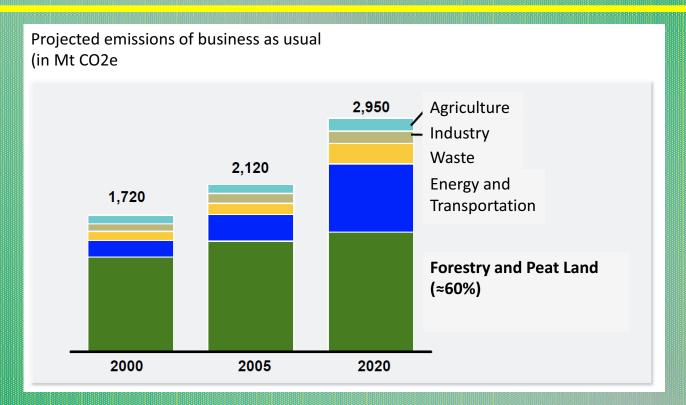
**INDUSTRY** 

WASTE

## **Reducing GHG Emission by 2020**



### Forestry and Peat Land in reducing the emission



Source: SNC, 2010: Indonesia Second National Communication, Under UNFCCC, Ministry of Environment, Republic of Indonesia, Jakarta, November 2010

### **Targets of Indonesia Emission Reduction**

Sector	Reduction Target	(Gton CO2e)
Sector	26%	41%
Forestry and Peat Land	0.672	1.039
Agriculture	0.008	0.011
Energy and Transportation	0.036	0.056
Industry	0.001	0.005
Waste Management	0.048	0.078
Total	0.767	1.189

# Policies for Forestry and Peat Land Sector

- Reduction of GHG and at the same time promote a safe environment, prevent disasters, absorb workforce and increase state's and community's revenues
- Management of marsh water system and network in marsh area
- Maintenance of marsh reclamation network (including the existing peat lands)
- Enhancement of productivity and efficient production of agriculture on peat lands with lowest emission and absorb CO2 optimally





### Strategies for Forestry and Peat Land Sectors

- Suppress the rate of forest deforestation and degradation to reduce GHG emissions
- Increase planting to increase GHGs absorption
- Increase the efforts to secure forest areas from fire and illegal loggings and apply sustainable forest management
- Conduct improvement on water system (network) and dividing blocks and stabilize water level elevation on marsh water system network
- Optimise land and water resources without deforestation
- Apply land management and agricultural farming technologies that have lowest GHG emissions and can absorb CO<sub>2</sub> optimally

### **Core Activities**

N O	Action Plan	Period	Indication of Emission Reduction (million ton of CO <sub>2</sub> e)	Responsible Institution
1.	Establishment of a Forest Management Unit (FMU)	2010 -2014	31.15	Ministry of Forestry
2.	Planning for forest area utilization and business improvement	2010 - 2014	24.32	Ministry of Forestry
3.	Development of a utilization of environmental services	2010-2014	3.67	Ministry of Forestry
4.	Inauguration of forest areas	2010-2014	123.41	Ministry of Forestry
5.	Improvement rehabilitation, operation and maintenance of marsh reclamation network (including peat lands)	2010-2014	5.23	Ministry of Public Works
6.	Management of peat lands for a sustainable agriculture	2011-2020	103.98	Ministry of Agriculture

### **Core Activities**

NO	Action Plan	Period	Indication of Emission Reduction (million ton of CO <sub>2</sub> e)	Responsible Institution
7.	Development of agricultural land management in abandoned and degraded peat land areas to support plantation, animal raising and horticulture sub-sectors	2011 - 2014	100.75	Ministry of Agriculture
8.	Implementation of a forest and land rehabilitation and forest reclamation in the prioritized watershed	2010 - 2014	91.75	Ministry of Forestry
9.	Development of social forestry	2010 - 2014	100.93	Min. of Forestry
10.	Forest fire control	2010-2014	21.77	Min. of Forestry
11.	Forest investigation and protection	2010 - 2015	2.30	Min. of Forestry
12.	Development of conservation and essential ecosystem areas and management of protected forests	2010-2014	91.27	Ministry of Forestry
13.	Enhancement of plantation forest businesses	2010-2014	110.10	Ministry of Forestry

## **Supporting Activities**

NO	Action Plan	Period	Responsible Institution
1.	Survey and data collection on hydrology and geo-hydrology of peat lands	2010-2014	Ministry of Public Works
2.	Identification of marsh lands for cultivation and conservation	2010-2014	Bappenas /Ministry of Public Works
3.	Research on water system in peat lands	2010-2014	Ministry of Public Works
4.	Formulation of Presidential Regulations on National Strategic Zones and Island Spatial Planning	2010-2014	Ministry of Public Works
5.	Formulation of river Regional Spatial Planning	2010-2014	Ministry of Public Works
6.	Provincial region spatial audit (stock taking)	2010-2014	Ministry of Public Works
7.	Spatial planning data and information gathering	2010-2014	Ministry of Public Works

## **Supporting Activities**

NO	Action Plan	Period	Responsible Institution
8.	Monitoringthe evaluation of national and island RSPs and national infrastructure programs	2010-2014	Ministry of Public Works
9.	Acceleration of the stipulation of Regional Regulation on Province and Regency/City RSPs based on Strategic Environmental Assessment (SEA)	2010-2014	Ministry of Public Works
10.	Control the non-forestry related uses of forest areas	2010-2014	Ministry of Forestry
11.	Forest Resources Inventory and Monitoring	2010-2014	Ministry of Forestry
12.	Research and development on forestry climate change policy	2010-2014	Ministry of Forestry
13.	Formulation of the standard criteria of Peat Ecosystem Damage	2010-2014	Ministry of Environment

## **Supporting Activities**

NO	Action Plan	Period	Responsible Institution
14.	Formulation of the Master Plan of Province Peat Ecosystem MAnagement	2010-2015	Ministry of Environment
15.	Inventory and mapping of peat ecosystem's hydrological entity	2010-2014	Ministry of Environment
16.	Inventory and mapping of peat ecosystem characteristics	2010-2014	Ministry of Environment
17.	Research and development on low emission technology, MRV methodology on agricultural areas in peat land	2011-2014	Ministry of Agriculture



### Implementation Plan of RAN GRK

- 1. Coordination of the RAN GRK implementation with national stakeholders
  - Establishment of Coordination Team (WG per sector)
  - Agreement on methodology and measurement (indicators)
    - Agreement on MRV system (Presidential Regulation No. 71/2011)
- 2. Coordination of the RAN GRK implementation with local stakeholders
  - Establishment of WG in provincial level
  - Socialization and assistance
  - RAD GRK (Provincial Action Plan for GHG Emission Reduction) is part of RAN GRK to support the achievement of emission reduction target of Indonesia
- 3. Cooperation/networking with the Universities, NGO, and strategic groups

### **RAN GRK and RAD GRK\***

2009

Indonesia's commitment to reduce the GHG emissions 26%-41% by 2020



COMMITMENT FOR LOW CARBON DEVELOPMENT WITHOUT OMITTING ECONOMIC GROWTH 2010-2011

RAN GRK had been formulated since 2009

PERPRES NO. 61/2011 on The NAP for GHG Emission Reduction (RAN GRK)



THE COMMITMENT IS ELABORATED TO REAL NATIONAL ACTIVITIES THROUGH FIVE MAIN SECTORS 2012

Guideline for formulation of RAD GRK

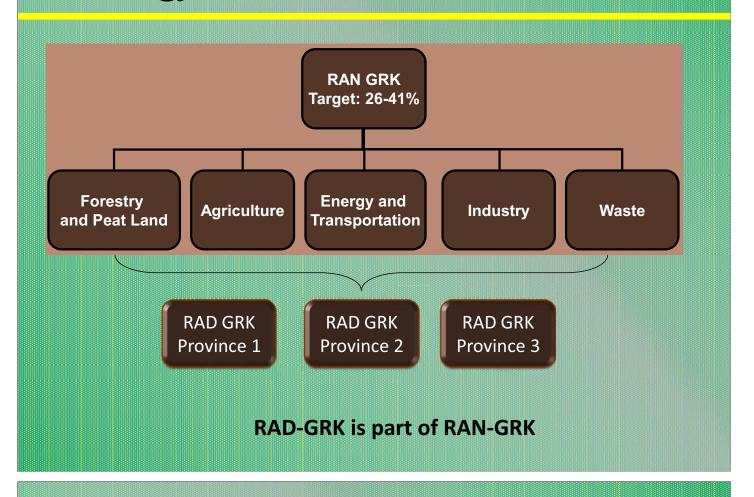
RAD GRK of each province is expected to be finalized in 2012



THE ELABORATION OF
COMMITMENT TO REDUCE
THE GHG EMISSION IN
PROVINCIAL LEVEL
→ TO SUPPORT THE
ACHIEVEMENT OF NATIONAL
EMISSION REDUCTION

\* RAD GRK: Provincial Action Plan for GHG Emission Reduction

#### Sinergy between RAN and RAD GRK



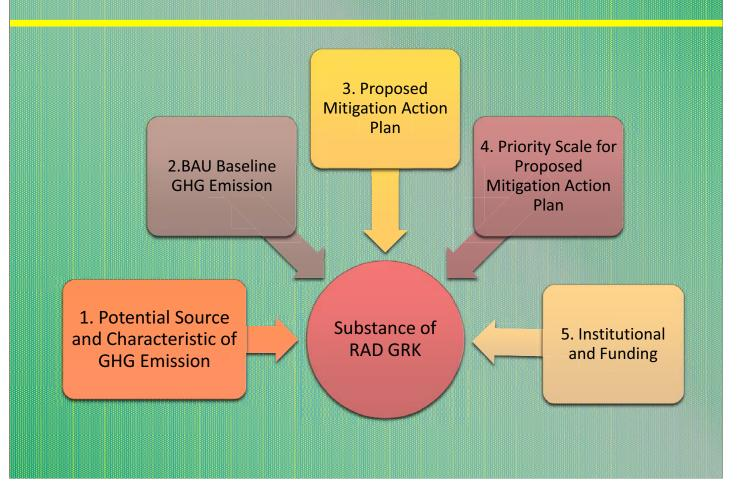
#### **Guideline in formulating RAD GRK**



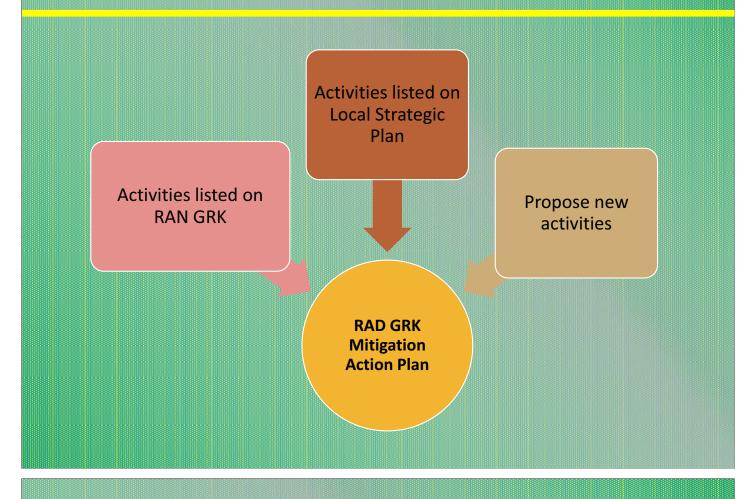
#### **Principles in formulating RAD GRK**

- a) RAD-GRK is a reflection of the provincial development strategy (as well as Kabupaten/Kota) in term of GHG emission reduction
- b) RAD-GRK does not hinder the economic growth and poverty alleviation. RAN GRK prioritizes the people's welfare to achieve sustainable development
- c) RAD-GRK is an integrated action plan between one sector and other sectors with high concern on all aspects of sustainable development (such as carrying capacity, environment capacity, spatial plan, and land use plan)
- d) RAD-GRK is the commitment as well as contribution from local government (Provincial/Kabupaten/Kota) on Indonesia's commitment in reducing the GHG emission to attain clean and low emission life, and sustainable development
- e) RAD-GRK is the local action plan with new approach in development and high concern on the efforts to reduce the GHG emissions

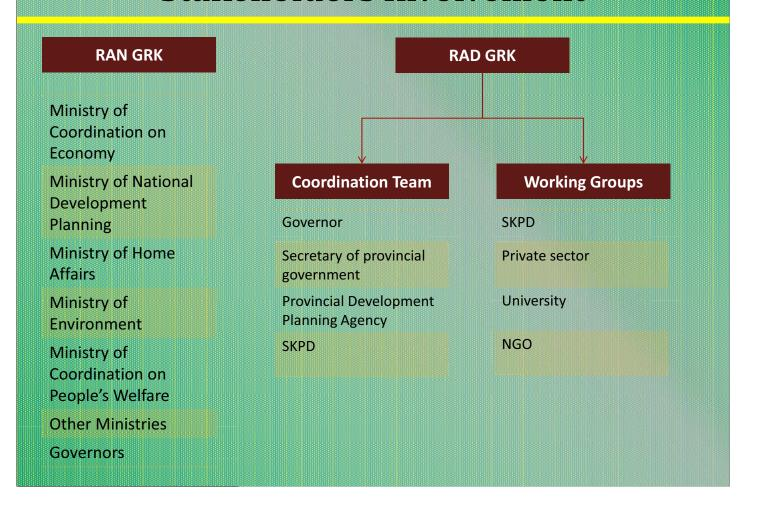
#### Substance of RAD GRK



#### **Proposed Mitigation Action Plan**



#### **Stakeholders Involvement**



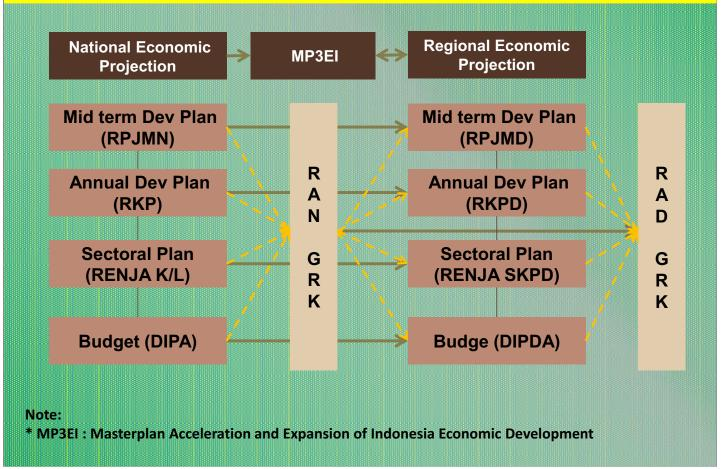
#### **Current Status**

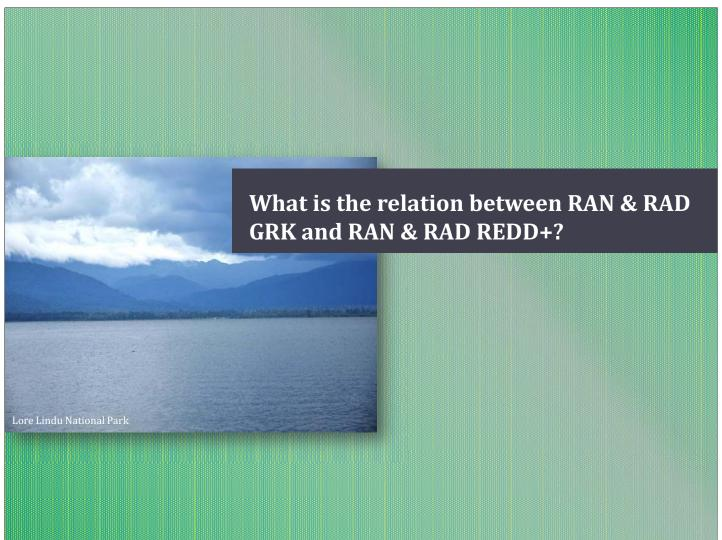
- a) RAD GRK is now being formulated by each provincial government. It is targeted to be accomplished by September 2012 (according to the mandate on Presidential Regulation No. 61 Year 2011).
- b) The Ministerial Decree on the Steering Committee has been established. The Steering Committee facilitates the coordination in national level:
  - Facilitate for private and society activities
  - MRV coordination
  - Monitoring on target achievement
- c) The provincial government officials will be trained to formulate the provincial Baseline for RAD GRK (May 2012)

What is the relation between RAN & RAD GRK and other development planning documents?

Rerinci Sebiat National Park

#### **RAN & RAD GRK in Economic Development**





#### **Mainstreaming REDD+ into National Planning System**

#### REDD+ National Strategy

#### **FIVE PILLARS:**

- 1. Institutional development and its process
- 2. Law Enforcement and Regulatory Framework
- 3. Strategic Programs
  - a. Sustainable Landscape Management
  - b. Implementation of sustainable natural resources economic system
  - c. Conservation and rehabilitation
- 4. Shift in paradigm and work culture
- 5. Engage multistakeholders

breakdown

into

 Terminology of programs and activities used in the action plan must be clear and operational

REDD+ National Action Plan

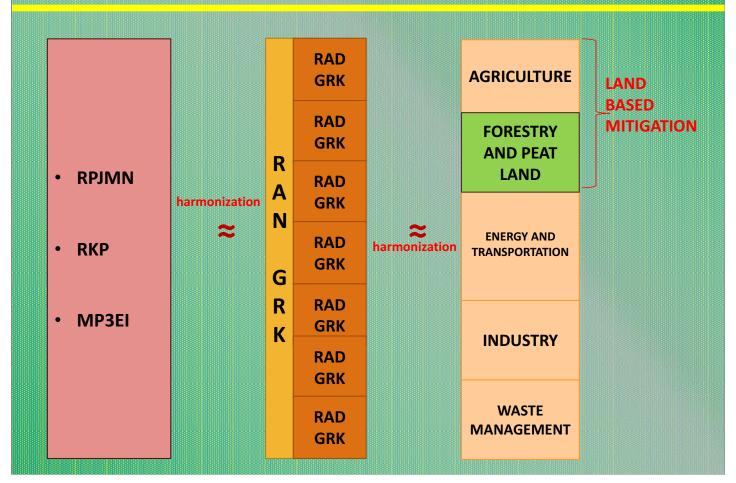
- Locations for each activity must be defined
- Volume of each activity must be defined

#### Mainstream into

- RPJMN
- RKP
- Implementation of MP3EI

Working Group 9 Task Force REDD+ Mainstreaming REDD+ into National Planning System

#### **Mainstreaming REDD+ into National Planning System**





#### Why Forest Management Units are important?


- 1. Currently, out of 132 million ha forest area, about 43 million ha are not under any management units
- 2. Forests are renewable natural resources
- 3. Forestry activities are aligned with the Indonesian culture as agrarian country
- 4. Indonesia as tropical country possesses comparative advantages in forestry sector (including the forward linkage sectors)
- 5. Forestry covers huge aspects of activities and products:

  Botanical forest product: medicinal and pharmaceutical products, herb and vegetables, craft related products, etc → Non Timber Forest Product

  Silviculture: planting, nurseries, surveying, brushing and weeding, spacing, pruning, commercial thinning, site preparation, fertilization, cone collection, Primary manufacturing: lumber, logs, pulp and paper, chip production, plywood, shakes and shingles, kiln drying, poles and piling, fibreboard Secondary manufacturing: furniture, wood paneling, spindles, windows and doors, siding, pallets, specialty paper, etc
- 6. Forestry sector provides wide opportunities for employment
- 7. Forest is a sustainable source for local revenue

#### What are the benefits of FMUs operationalization?

- 1. Optimalization of the utilization of forest resources
- 2. Improvement the investment from private sectors
- 3. Reducing the encroachment and other illegal activities in forestry sector because of the managers' existence in the field
- 4. Increasing the community legal access in the forest area under FMUs → social forestry
- Decreasing the deforestation rate and forest degradation rate
- 6. Reducing the emission and enhance the carbon stock globally through the implementation of SFM principles



### International Meeting on Forest-Based Climate Change Policies and Action Plans in Indonesia

### ANNEXES F PRESENTATIONS

### Climate Change & Forestry: Indonesia's Policy within Regional and Global Challenges

Dr. Yetti Rusli (Senior Advisor to the Minister of Forestry on Environment and Climate Change)








# CLIMATE CHANGE and FORESTRY: Indonesia's Policy within Regional and Global Challenges

#### Dr. YETTI RUSLI MSc.

- Senior Adviser to the Minister of Forestry on Environment
   & Climate Change
- Chairperson of Forestry Climate Change Working Group

International Meeting, ITTO Project RED-PD 007/09 Rev.2 (F), May 10, 2012 Jakarta



YR@YETTI RUSLI

### Project Framework RED-PD 007/09 Rev. 2 (F)

Output 1.

Output 2.

Data/Information concerning SFM, forest based carbon, C

stock, CO2 sequestration, and

Supporting infrastructure and

forest degradation available

mechanism to bring additional

incentives in implementing SFM as important option in reducing emission from deforestation and

green products is assessed

Enhancing Forest
Carbon Stocks to
Reduce Emission
from
Deforestation and
Degradation
through
Sustainable
Forest
Management
(SFM) Initiatives

in Indonesia

#### OBJECTIVES

#### **Development Objective**

To promote the SFM as important option for forest based climate change mitigation — to reduce emission from and by tropical forest

#### Specific objectives

OBJECTIVES

Development Objective

To promote the SFM as important option for forest based climate change mitigation - to reduce emission from and by tropical forest

to promote
ss among
ers on SFM
ncing forest
stock,
1 storage in
n order to

- Study and analyze all regulations concerning SFM, forest based carbon, C stock, CO2 sequestration and green product
- b) Develop public consultation series on SFM, forest based carbon, C stock, CO2 sequestration and green product
- a) Conduct study and analysis on economic incentive framework of SFM as important option for forest based climate change mitigation - to reduce emission from and by tropical forest
- b) Conduct study and analysis on economic incentive framework of SFM as important option for forest based climate change mitigation - to reduce emission from and by tropical forest
- a) Mapp and review existing SFM based projects in Indonesia ( Collect and analyze data of REDD and SFM based projects in the field;Develop Forest Carbon Standard and Carbon Accounting system for small scale plantations based on local experience; Develop lesson learned form of certified forest management unit based on local experience.
- b). Strengthen information sharing and networking among relevant stakeholders in Indonesia and within ITTO members in implementing forest based climate change initiatives including REDD and other initiatives based on SFM

# Project Activities on Sustainable Forest Management in Management Unit Project RED-PD 007/09 Rev. 2 (F)

Good practices of SFM by Forest Management Unit (HPH/HTI, etc)

Data collection and documentation through project activities

(Output 3)

Published to stakeholders globally and locally

Help in reducing emission from deforestation & forest degradation; Conservation, SMF/SFM, Enhanching Forest Carbon Stock

### Project Framework RED-PD 007/09 Rev. 2 (F)

No.	Expert	Activity	Planned Date of Implementation	Progress (as of May 2011)
1.	- Dr. Doddy Sukadri - Dr. Bramasto Nugroho	Activity 1.1 Study/assess and analyze all regulations concerning SFM, forest based carbon, C stock, CO2 sequestration and green products.	Nov 15, 2010 – Jan 15, 2011 (2 months)	Preliminary report have been submitted, currently in progress.
2.	Dr. Dodik Ridho Nurrochmat	Activity 2.1 Review/assess infrastructure framework and mechanism related to SFM as important option in reducing emission from deforestation and forest degradation.	Dec 15, 2010 - Feb 15, 2011 (2 months)	Preliminary report have been submitted, currently in progress.
3.	Dr. Bahruni	Activity 2.2 Conduct study and analysis on economic incentive framework of SFM as important option for forest based climate change mitigation-to reduce emission from and by tropical forest.	Dec 15, 2010 - Mar 15, 2011 (3 months)	Preliminary report have been submitted, currently in progress.
4.	Dr. Teddy Rusolono	Activity 3.1.1 Collect and analyze data of REDD and SFM based projects on the ground.	Nov 15, 2010 - Feb 15, 2011 (3 months)	Preliminary report has been submitted, currently in progress.
5.	Dr. Chairil Anwar	Activity 3.1.2  Develop Forest Carbon Standard and Carbon Accounting System for small-scale plantations based on local experiences.	Nov 15, 2010 - Feb 15, 2011 (3 months)	Field work to KPWN (Ciampea and Ciamis) Preliminary report have been submitted. Mid-term report have been submitted. Currently in progress.

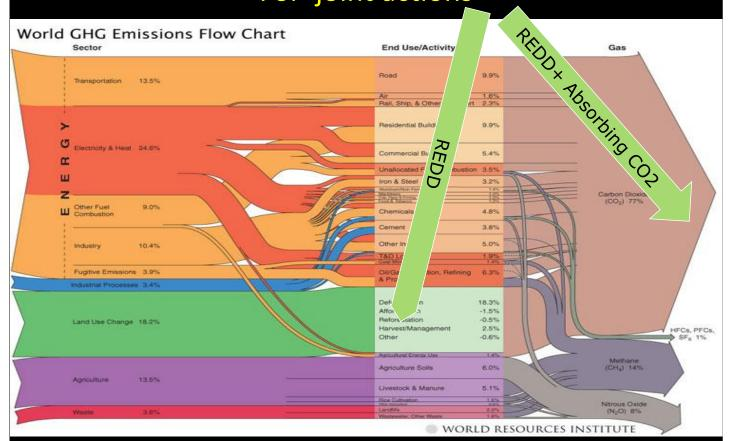
# Do You Believe: FORESTS/TREES BEING A REMEDY for CLIMATE CHANGE ???, or is it (Forests/Trees) only a problems ???

Be a hero for yourself your regions (ITTO member countries) and the world (mother earth)

#### TREES / FOREST AND GHG CO2 CYCLE

- Planting trees: absorbing CO2
- Managing Forest: Holding solid C in term of standing biomass
- Producing Sustainable Renewable Biomass: absorbing CO2 continuously; Providing renewable green products—holding solid C and replace/substitute high CO2 products (coal, oil, cement, steel, etc)
- Reducing Emission From Forest: Self remedy

### Basic data/idea for Indonesia and the Tropical Country regions and the Partners For joint actions



NICHOLAS STERN REVIEW, 2007 p.199:

#### Understanding the Fact:

#### Forests' role in global carbon

Reservoirs

Sinks

Sources

(deforestation)



1650 GtC

more than twice the carbon as in the atmosphere

2.6 GtC/yr



1.6 GtC/yr =



17.4% GHG emissions



TRUE FACTS

# Green Economy (UNEP 2011, Towards a Green Economy)

- "REDD+ regime may be the best current opportunity to facilitate the transition to a green economy for (from) forestry"
- "investing 0.03% of GDP b/w 2011-2050 to conserve forests & private investment for reforestation → >20% increase value added in forest industry compare to BAU"

#### A Quick Look..global

KP 1997.. LULUCF, AR CDM RED, REDD....REDD+

COP 13, the Bali Action Plan states (1.1.b.iii): "Policy approaches and positive incentives on issues relating to reducing emissions from deforestation and forest degradation in developing countries; and the role of conservation, sustainable management of forests and enhancement of forest carbon stocks in developing countries". ... REDD+

Cancun, the UNFCCC COP Decision 1/CP.16 recommendations: encouraging developing country Parties to contribute to greenhouse gas mitigation actions in the forest sector by undertaking REDD-plus activities

#### A Quick Look.. continue...

Cancun....

Negotiations on market based mechanisms (Chapter III D) have touched on REDD-plus related issues.

Start with readiness activities, followed by implementation of policies and measure, finally moving on to performance-based REDD-plus.

Norway for example has proposed that REDD+ could be funded from voluntary sources (for example through the World Bank) in the first phase, moving on to a mix of public funding sources and carbon markets in the final phase.

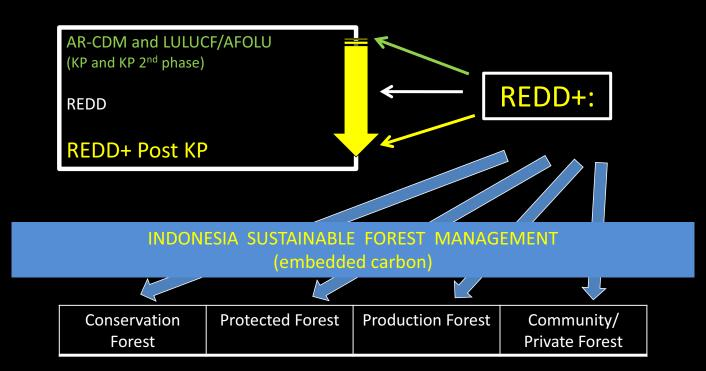
#### NATIONAL RULES & REGULATIONS

- Law Number 6, 1994, Ratification of the United Nations Framework Convention on Climate Change
- Law Number 17, 2004, Ratification of Kyoto Protocol to The United Nations Framework Convention on Climate Change
- Presidential Decree Number 10, 2010, Moratorium on New Licenses on Peat and Primary Forest
- Presidential Decree Number 61 Tahun 2011
   National Action Plan on GHG Emission Reduction
- Presidential Decree Number 71 Tahun 2011, GHG National Inventory

# PRESIDENTIAL DECREE 61 / 2011 ON NATIONAL ACTION PLAN FOR REDUCING GHG EMISSIONS

	TARGET (Giga ton CO <sub>2</sub> e) by 2020							
Sector	26%	Persen	15% (Total 41%)	Persen	Total	Persen		
Forestry and Peat Land	0,672	87,6%	0,367	87,0%	1,039	87,4%		
Waste	0,048	6,3%	0,030	7,1%	0,078	6,6%		
Agriculture	0,008	1,0%	0,003	0,7%	0,011	0,9%		
Industry	0,001	0,1%	0,004	0,9%	0,005	0,4%		
Energy and Transportation	0,038	5,0%	0,018	4,3%	0,056	4,7%		
Total	0,767	100,0%	0,422	100,0%	1,189	100,0%		

### Targets in Motion.... sequential adjustment with international concept



- Existing Rules & Regulation
- Adjustment for CARBON & SCALE UP



**IMPROVEMENT** 

- Carbon inventory, RL/REL, ...)
- MRV
- Regular Timber and non timber forest products... PLUS...
- Carbon as a New commodity; Biomass Renewable energy

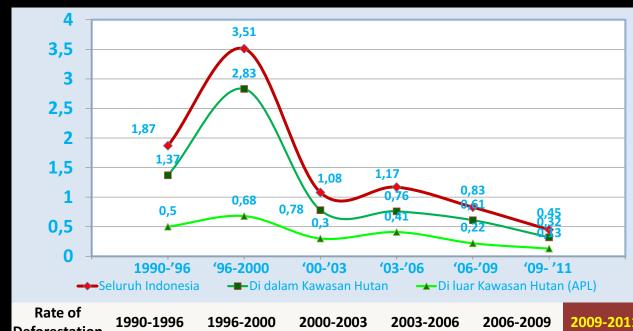
important

- MAPS, REMOTE SENSING/SATELITE IMAGE, GROUND CHECK, INOVATION, Silviculture TECKNOLOGY, ....
- New Economic Analysis

YR@YETTI RUSLI

#### **DEFORESTATION RATE**

TRUE FACTS



Rate of Deforestation	1990-1996	1996-2000	2000-2003	2003-2006	2006-2009	2009-2011*
Indonesia	1,87	3,51	1,08	1,17	0,83	0,45
Forest Area	1,37	2,83	0,78	0,76	0,61	0,32
Non Forest Area	0,5	0,68	0,3	0,41	0,22	0,13

\* Not been published yet

### Indonesia Forest Carbon Remote Sensing Data



	2000	2003	2006	2009	2011 *)
Stock CO2e total	97.677.507.886	96.617.528.831	94.780.197.499	93.355.121.182	92.216.984.119
	Emisi CO2e/Tahun	381.998.107	737.620.082	651.587.179	652.657.331
	Serapan CO2e/Tahı	830.269.964	897.916.597	991.182.316	934.059.928

Source: DG Forestry Planning, 2012
\*) Not been published yet

### Understanding source of CO2 EMISSION FROM FORESTS



- FOREST FIRE
- ENCROUGMENT, ILLEGAL LOGGING, OVER CUTTING ETC



• NEW development, NEW SITES FOR AGRICULTURE PRODUCTS, AND OTHER LAND USE CHANGES (Indonesia's palm oil land site from forest only 4.8 m ha out of 136 m ha of forest)

#### **EMISSION FROM FORESTS IS a CARBON NEUTRAL**

(~ New Zealand proposed zero emission from cutting plantation forest, Bonn 2011)

#### **MISSING FROM IPCC:**

- 5 CARBON POOLS (AGB, UNDER STOREY, NECROMASS, LITTER, AND BGB
- (HARVESTED) WOOD PRODUCTS ????

Pool Carbon within products are missing from many global models

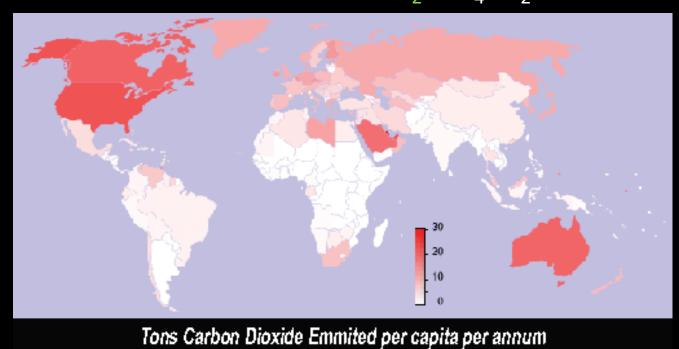


UNDERSTOREY ROOTS **SOIL CARBON** 

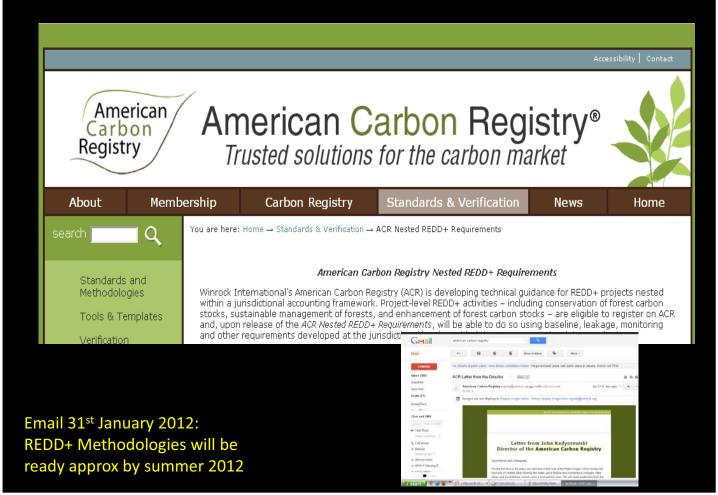
**BGB** 

YR@YETT#RUSU

With whom should work together GHG concentration: CO<sub>2</sub>, CH<sub>4</sub>, N<sub>2</sub>O, .......

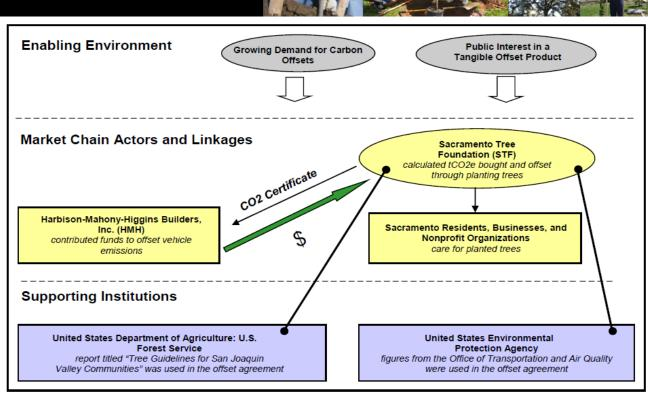


#### opportunity...VOLUNTARY MARKET...





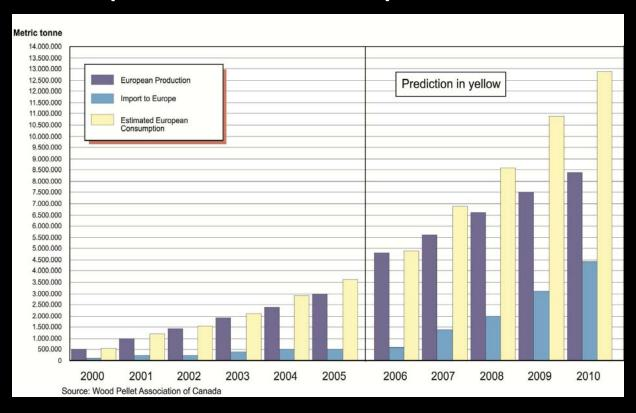
Carbon Offsetting Through
Urban Tree Planting:
The Sacramento Tree Foundation and
Harbison-Mahony-Higgins Builders, Inc.



### Transtition: Forestry under window Biomass Energy



#### **Europe Wood Pellet Consumption**



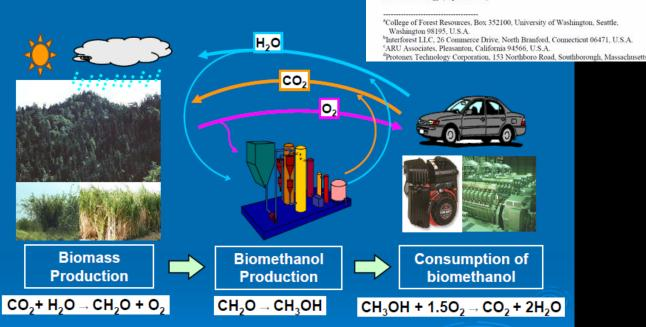
- Consumption more than 10 times b/w Y 2000 (0.5 mill ton) and Y 2010 (predicted 13 mill ton)
- Buyers: 60% coal users, 25% local heating dan 15% household

#### Biomass Energy

#### Bio-Methanol: How Energy Choices in the Western United States can Help Mitigate Global Climate Change

Kristiina A. Vogt<sup>a, f,a</sup>, Daniel J. Vogt<sup>a</sup>, Toral Patel-Weynand<sup>b</sup>, Ravi Upadhye<sup>c</sup>, David Edlund<sup>d</sup>, Robert L. Edmonds<sup>a</sup>, John C. Gordon<sup>e, f</sup>, Asep S. Suntana<sup>a</sup>, Ragnhildur Sigurdardottir<sup>a</sup>, Michael Miller<sup>b</sup>, Patricia A Roads<sup>a</sup>, Michael G. Andreu<sup>a</sup>

Renewable Energy (in press, 2008)



Carbon cycle of photosynthesis, biomethanol production and consumption of biomethanol (Carbon neutral)

#### FOREST BIOMASS AND FUTURE RENEWABLE ENERGY...



**Green Fuel A** 

Honeywell UOP technician holds a vial of the company's "green fuel"—a diesel equivalent that actually delivers more power and can be made from a variety of oils

nttp://www.scientificamerican.com/slideshow.cfm?id=flyin ls&photo\_id=F9E700EB-E7F2-38DF-3C212A43B4B11829

**WOOD** and its wastes can be converted to aviation fuels, diesel, and methanol.





Source: Univ of Washington & MoF, Jakarta 17 Nov 2011



# ITTO MEMBER COUNTRIES DEVELOPED, GROWING ECONOMY, AND DEVELOPING COUNTRIES

Promoting TROPICAL TIMBER SFM BASED ~
ABSORBING CO2 ~ Transforming CO2 Into
SOLID CARBON ~ GREEN PRODUCTS ~
GREEN ECONOMY



# Inspiring by Michael Jackson Song "HEAL THE WORLD"

POEM OF "TREES FOR BETTER LIFE"
Heal the world by planting trees
Planting more means absorbing
more CO2

Planting more means produce more green products

These are the anchor of forest for climate change solution..HEAL THE WORLD BY PLANTING TREES

yetti.rusli@gmail.com

**Thank you** 



### International Meeting on Forest-Based Climate Change Policies and Action Plans in Indonesia

### ANNEXES F PRESENTATIONS

#### **National Strategy for REDD+ in Indonesia**

Dr. Hadi Daryanto / Dr. Nur Masripatin (Indonesia Ministry of Forestry)







# NATIONAL STRATEGY FOR REDD+ IN INDONESIA

#### **HADI DARYANTO**

Secretary General of the Ministry of Forestry National Task Force of REDD+

International Meeting on Forest-Based Climate Change Policies and Action Plans in Indonesia Jakarta, 10-11 Mei 2012

#### **OUTLINE**

- **INTRODUCTION**
- **INDONESIAN FOREST AREA**
- **PERST POLICY AND PLANNING**
- **PERSONAL PROPERTY AND CLIMATE CHANGE POLICY**
- **☆REDD+ INDONESIA**
- **CLOSING REMARKS**





#### INTRODUCTION

- Indonesia is an island country with about 187 million ha area,
- Low laying coastal areas with 80 thousands km of coastal forests,
- Population of ± 230 million in 2011, expected to face challenges or blessed with opportunities by more than 60 % population in productive ages (18-60 years) in 2030.
- ☼ Located in "the ring of fire" which result in volcanic fertile soils and various mineral resources,
- Forests occupy about 70 % of the country land area,
- Tropical-humid temperature has made Indonesia as one of mega-diversity countries,
- Autonomous governance system up to district level with brought about challenges in managing natural resources sustainably especially forest.



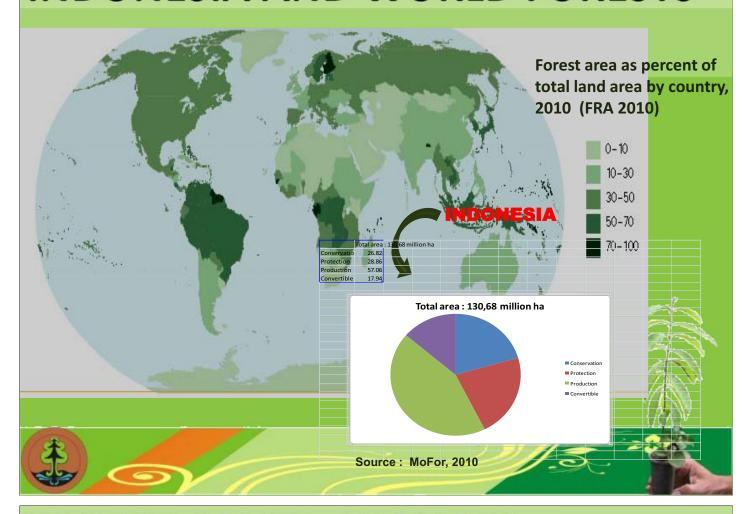
# NATIONAL DEVELOPMENT OBJECTIVES

- 1) Social: reduce poverty from 16.7 % in 2004 to below 10 % in 2014 and reduce unemployment from 9.9 % in 2004 to below 5 % in 2014.
- 2) Environment: reduce GHGs emission of 26-41 % from BAU by 2020 and significant reduction of biodiversity loss in 2014.
- 3) Economy: 5 % growth with income per capita of USD 1,186 in 2004 to 7 % growth with income per capita of USD 4,000 in 2014.

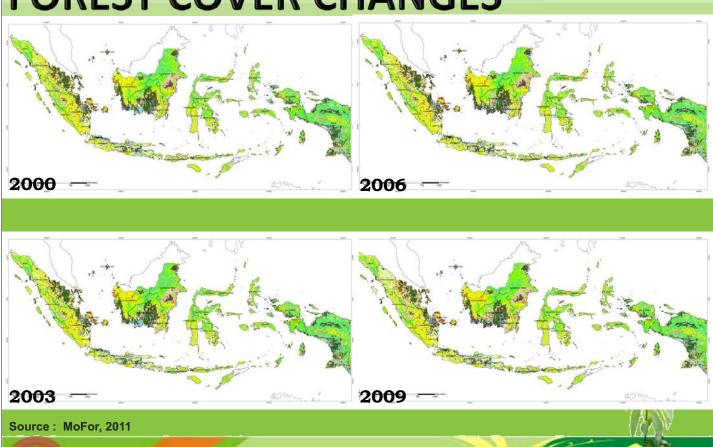




#### **INDONESIA AND WORLD FORESTS**



#### **FOREST COVER CHANGES**



#### PRIORITY POLICY IN FORESTRY SECTOR

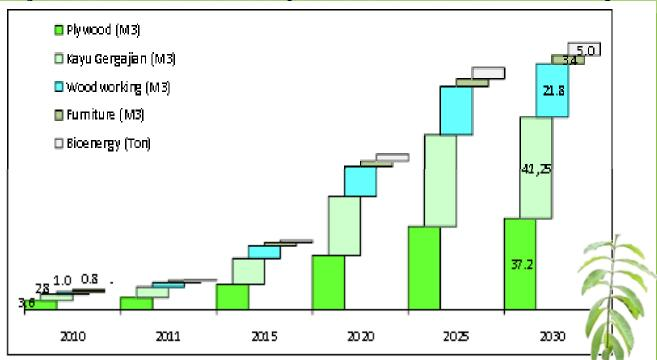
- 1. Strengthening legal status of forest area,
- 2. Forest rehabilitation and enhancement of watershed's carrying capacity,
- 3. Forest protection and fire management,
- 4. Biodiversity conservation,
- 5. Revitalization of forest utilization and forest industry,
- 6. Empowerment of community living in/around forests.



# NATIONAL FOREST PLANNING 2010-2030: policy and strategy

- Policy reform
- Strengthening legal status and optimization of forest area,
- Development of incentive and disincentive system,
- Strengthening research and development,
- Empowering decentralization in forest management,
- Enhance coordination across sectors.
- Strengthening extension institution and human resource development,
- Enhancing roles of forestry sector at the regional and global levels,
- Commitment and consistency in law enforcement.

# TIMBER PRODUCTION TARGET (IN MILLION M3, RKTN 2010 – 2030)





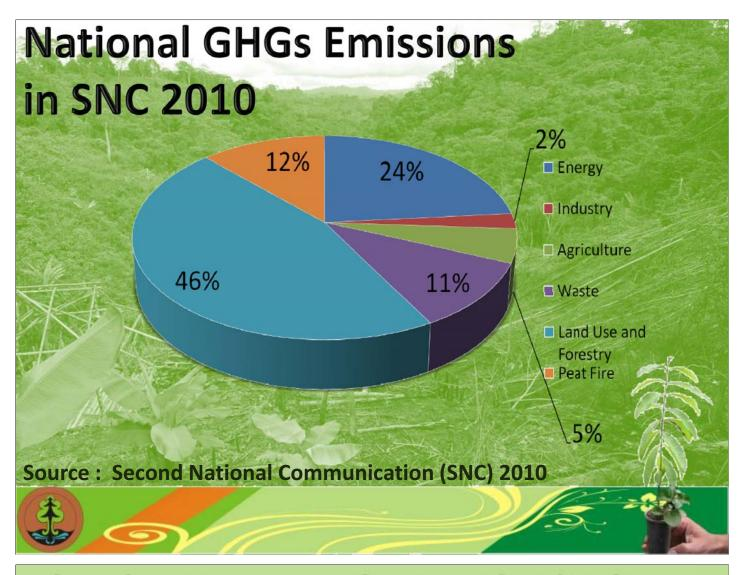
#### FOREST AND CLIMATE CHANGE POLICY

☼Indonesian commitment to reduce emission of 26-41 % from BAU by 2020 is already part the national development policy,

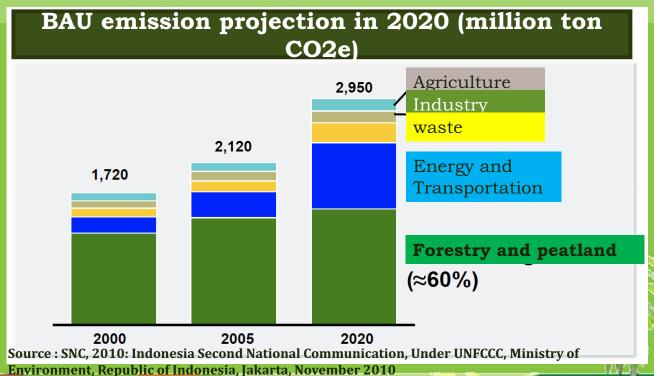
Forestry is one of major sectors to achieve emission reduction or in a broader scope in mitigation and adaptation to climate change.







# FORESTRY IN NATIONAL POLICY ON CLIMATE CHANGE



#### NAP-EMISSION REDUCTION (RAN-GRK)

	RAN-GRK (Giga ton CO <sub>2</sub> e) from BAU by 2020						
Sector	26%	%	15% (Total 41%)	%	Total	%	
Forestry and peatland	0,672	87,6%	0,367	87,0%	1,039	87,4%	
Waste	0,048	6,3%	0,030	7,1%	0,078	6,6%	
Agriculture	0,008	1,0%	0,003	0,7%	0,011	0,9%	
Indutry	0,001	0,1%	0,004	0,9%	0,005	0,4%	
Energy and Transport	0,038	5,0%	0,018	4,3%	0,056	4,7%	De la Contraction de la Contra
Total	0,767	100,0%	0,422	100,0%	1,189	100,0%	

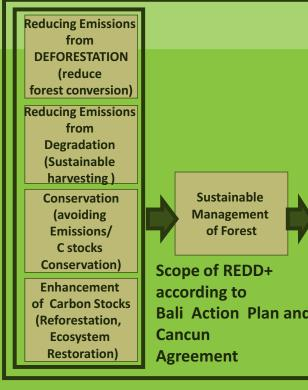
Source: Presidential Regulation No. 61/2011





**National Strategy** 







Net Sink/ Balance & Sustainable

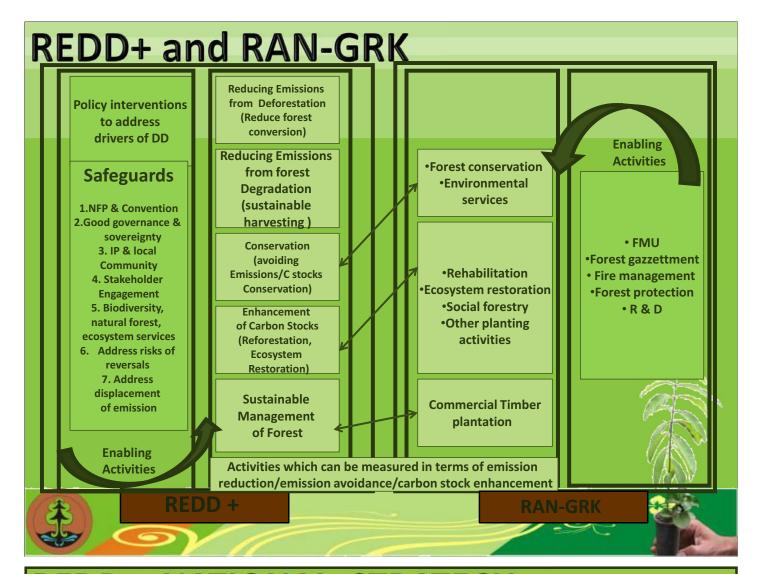
**Development** 

Safeguards









#### NATIONAL STRATEGY



#### **Institution and processes:**

- National REDD+ agency
- - MRV System



**Legal Framework** 

**PROGRAMMES** 

#### Sustainable landscape

Sustainable use of natural resources in

**Forest** 

management

economic system

conservation and rehabilitation

- 1. Landscape/watershed management
- 2. Enhance employment opportunity
- 3. Operationalization of FMU
- 4. Forest fire management
- **Enhancing SFM practices** 1.
- 2. Increase productivity of agricultural crops
- Sustainable mining
- **Empower down stream industries**
- 1. Securing protected areas,
- 2. Controling peat land conversion,
- 3. Peat land restoration

- **Paradigm** shift
- Strengthening forest governance,
- Empowering local economy in a sustainable basis
- Campaign to safe Indonesia's forests
- Stakeholder communication and engagement
- · Safeguards implementation
- · Benefit sharing, equity etc

#### **GOALS**

- Reduce emission
- **Enhance carbon** stocks
- Conserve **Biodiversity**
- Provision of **Environmental** services
- **Economic growth**



#### **CHALLENGING AREAS**

- Forest areas occupy ± 70 % of country land area: harmonization of spatial planning between land-based sectors at the national, provincial, and district levels is critical,
- Autonomous governance system (autonomy up to district level)
   scaling up REDD+ to provincial and national level,
- Stakeholders involvement : diversity in expectations, human resources and institutional capacities, socio-cultural and geographical conditions,
- Extracting lessons from local level experiences and scaling up activities from project into District, Provincial and national levels.



# ADDRESSING CHALLENGES AND LESSONS LEARNED

- The increase of commitments to address DD challenges up to the highest political level has made dialogue between forestry and other land-based sectors possible;
- Selecting the most appropriate/acceptable approach for Indonesia's condition, national accounting (supported with FRIS & INCAS development) with sub-national (provincial/district level) implementation (facilitated by establishment of Provincial and District Levels REDD+ Task Forces);
- Increasing transparency at the national level (National Task Force as the Coordinating Unit for REDD+, Ministry of National Development Planning for issues related to national development policies), National Council for Climate Change (NCCC) and National Forestry Council (NFC) as the channels for stakeholders' dialogue;
- Review of the status of REDD+ related activities in the field by the Ministry of Forestry, as the basis for further steps,
- Continue multi-sectoral dialogue especially related to sectoral development planning at all levels.



#### **CLOSING REMARKS**

- Indonesia has started REDD+ related policy and actions since 2007, however, there remains many issues to be addressed for a successful REDD+ implementation,
- ☼ National REDD+ Strategy is still in the process of finalization;
- Next immediate steps:
  - > Finalizing National REDD+ Strategy,
  - Continuing Readiness Activities (Institutional setting, REL/RL establishment, MRV System development, policy and sector planning reform, multi-stakeholders communications),
  - > Scaling up project level activities into District, Provincial levels and consistent with national setting.



### THANK YOU



### International Meeting on Forest-Based Climate Change Policies and Action Plans in Indonesia

# ANNEXES F PRESENTATIONS

### Sustainable Forest Management in Relation to REDD+

Dr. Rizaldi Boer (International Expert / Bogor Agricultural University)









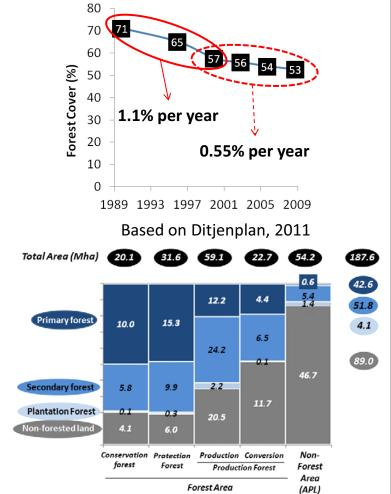
# SUSTAINABLE FOREST MANAGEMENT IN RELATION TO REDD+

Rizaldi Boer

Centre for Climate Risk and Opportunity Management in Southeast Asia and Pacific, Bogor Agriculture University

#### Introduction

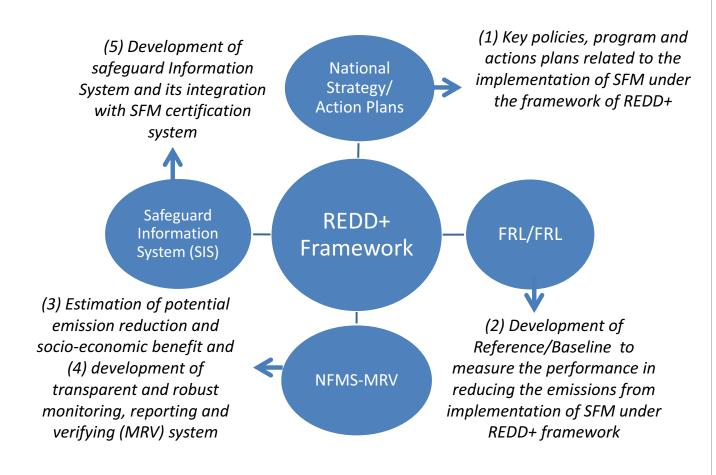
- Managing forest resources in sustainable manner is responsibility of every nation:
  - to ensure sustainable production of goods and services for meeting present and future needs and
  - to secure its long-term development
- Indonesia, in the last two decades has been able to reduce its deforestation.
- The highest deforestation occurred in production forest.
- In 2009, remaining forest cover was 52%, and more than half were SF with various level of degradation



#### Indonesian Initiatives

- Following Indonesia commitment on reducing its GHG emission, Ministry of Forestry has done a number of efforts to improve its forest management which will contribute to the reduction of emission from deforestation and forest degradation
- To gain international recognition on the efforts in reducing GHG emission from deforestation and forest degradation (REDD) through the improvement of its forest management practices, Indonesia needs to follow REDD+ framework

#### **REDD Framework**

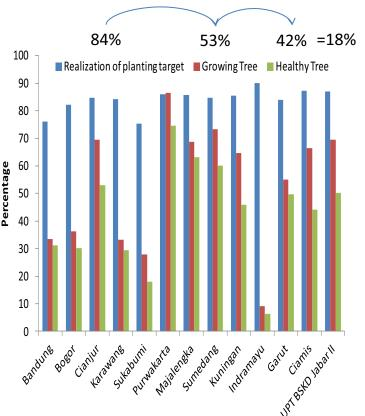


#### Key Policies, strategies and Action Plan

- Key policies and actions being implemented by Government of Indonesia in achieving sustainable forest management can be grouped into five different aspects
  - 1. Improving institutional system for managing forest resources, through the establishment of forest management unit (FMU) in all forest areas.
  - 2. Introducing mandatory forest certification systems for limiting trading of illegal logs and pushing adoption of sustainable management practices in production forests.
  - 3. Reducing dependency on natural forests in meeting wood demands through accelerating establishment of timber plantation on community lands and state lands and enhancing sink through restoration of production forests ecosystem and land rehabilitation.
  - **4. Reducing pressure on natural forest** through optimizing the use of land and improving land productivity, and
  - **5. Issuing financing/incentive policies** and development of financing system to support the four plans.

#### Urgency of FMU Development

- Management of forest resources given to the private sector through the licensing mechanism for forest (IUPHH) has limited time
- Nature of the transfer of rights to holders of the license required close monitoring from government over the behavior of the license holders.
- The needs of having intensive forest manager in site level
  - Increasing successfulness of land rehabilitation programs (GERHAN)
  - Accelerating the implementation of CFM (HTR, HkM, HD).



#### FMU Establishment Planning

- Target on the establishment of FMU
  - In the Strategic Plan of Ministry of Forestry for 2010-2014 (MoF, 2010): 60 units within the 5 years period
  - In RAN GRK (Bappenas, 2011): Target was increased to 120 units within the 5 years period.
- With total number of 600 FMUs for all Indonesia, the time required to complete the establishment of FMU all over Indonesia would be 25 years
- Estimated cost for establishing one FMU to be function effectively in 5 years about 40 billion IDR. Thus total cost for establishing all FMUs is 24 trillion IDR or 2.7 billion USD

#### What need to be done?

- Clear Roadmap on the FMU Establishment and secure budget
  - Criteria and indicators for prioritizing forest area for FMUs establishment,
  - Strategy for FMU institutional capacity building,
  - Strategic work plan of the FMU
  - Monitoring and evaluation system
- Government of Indonesia may negotiate with donor countries to use Debt-Nature Swap (DNS) scheme to secure budget to support the establishment of the FMU

#### Forest Certification Systems

- For limiting trading of illegal logs and pushing adoption of sustainable management practices in production forests, GoI introduce mandatory certification system in addition to voluntary certification system (Minister of Forest Regulation Number P.38/Menhut-II/2009):
  - PK-PHPL (SFM Certification) is mandatory for all permit holders in state forests and private forests (Hutan Milik) and
  - SVLK (Log Legality) is mandatory for all permit holders in state forests (IUPHHK-HA, IPPHHK-HT, IUPHHK-RE, HKm, and HTR), private forests (Hutan Rakyat or HR), and all upstream and downstream wood industries (IUIPHHK)

#### **Adoption of Forest Certification**

Category	Total Concession	Mandatory Certificates (up to June 2011) <sup>2</sup>		Voluntary Certificates (up to June 2011) <sup>3</sup>	
	Area (ha) <sup>1</sup>	Number	Area (ha)	Number	Area (ha)
IUPHHK-HA	22,710,256	140	14,225,443	5	834,452
- Very good-good	na	31	3,449,955	na	na
- Average	na	35	3,307,789	na	na
- Poor or expire	na	74	7,467,699	na	na
IUPHHK-HT	9,963,770	90	4,914,301	3	544,705
- Good	na	19	2,499,280	na	na
- Expire	na	71	2,415,021	na	na
HR	1,570,315	Na	na	17	242,931

Source: <sup>1</sup>Ditjen BUK (2011), <sup>2</sup>Bahruni (2011), and <sup>3</sup>Rusolono and Tiryana (2011)

**None for IUPHHK-RE**. Nugroho *et al.* (2011) recommended that the government may also need to revisit the SFM performance indicators used by forest management units that have different nature of activities, i.e. between management of forest resources (IPHHK-HA) and management of forest ecosystem (IUPHHK-RE)

#### Other Mandatory Certification

- Minister of Agriculture Regulation No. 19/Permentan/OT.140/3/2011 on ISPO, mandatory certification for palm oil ~ as a response of Government of Indonesia to meet increasing demand of market for sustainable and green products and participate in mitigating climate change
  - All palm oil plantation companies will be obliged to conserve High Conservation Values (HCV) areas in their concession and to apply good practices in reducing GHG emissions ~ reduce deforestation
- Government of Indonesia is also in the process of drafting Government Regulation of Protecting Atmosphere Function (PP Perlindungan Fungsi Atmosphere)
  - All entities obliged to have Environmental Impact Assessment (EIA)
    would be requested to assess level of GHG emission released from
    their business activities if all related rules and regulations to
    environmental management is well implemented ~ as 'Emission Cap'
  - Entities that release more than the allowable emissions (emission cap)
     shall offset the excess

# Reduction of Dependency on Natural Forests for Wood Supply and Sink Enhancement

- Increasing contribution of forest plantations for timber supply
  - Targeted by 2030 to increase large timber plantation from 9.4 million ha to 15.9 million hectares (RKTN; MoF, 2011)
  - Targeted by 2014 to establish 7.2 million hectares of CFM (Sub-Direktorat HKm, HD dan HTR Kemenhut RI 2010)
- Sink enhancement
  - Targeted by 2030 to rehabilitate 11.6 million ha of degraded land in forest area (planting rate at least 580 thousand hectare per year ~ between 2003-2008 it was only 300 thousand hectare per year
  - Restoration of production forest ecosystem (IUPHHK-RE)

### Potential Area for Restoration of Production Forest Ecosystem (Purnama & Daryanto 2006)

Category	Production Forest Condition	Area
		(million ha)
1	Production forests with good condition and now are still under	28.27
	management of concessionaires (IUPHHK-HA)	
2	Production forests with relatively good condition and open access (no	12.98
	concessionaires operates in the area)	
3	Production forest with medium level of degradation and open access (no	7.14
	concessionaires operates in the area)	
4	Production forest with high level of degradation and have been allocated	9.13
	for establishment of timber plantation	
	TOTAL	57.52

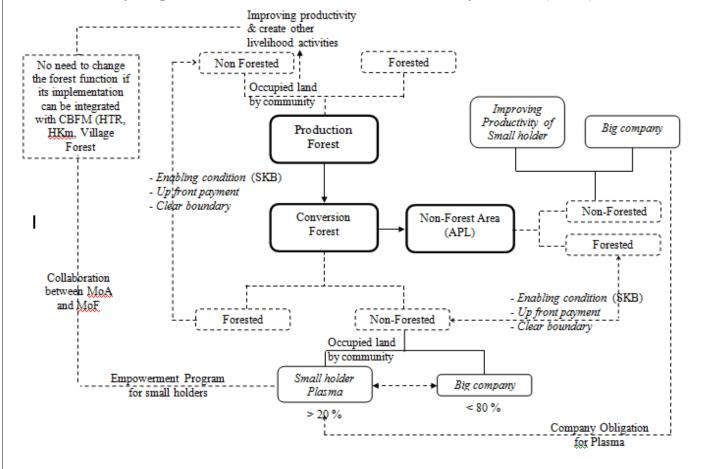
Potential for ecosystem restoration

Realization of IUPHHK-RE is very low. There is need to *restructure the regulations* on forest ecosystem restoration considering that (i) ecosystem restoration business is not profit-oriented business so that the treatments should be different from IUPHHKHA, (ii) IUPHHK-RE actually carry out government obligation in restoring, conserving and preserving forests that nearly have no beneficial products

#### Reduction of Threat on Natural Forest by Optimizing Land Use, Improving Land Productivity and Community Livelihood

- Enforcing plantation companies to engage community in their plantation as plasma farmers (Minister of Agriculture Regulation No. 26/Permentan/OT.140/2/2007) ~ Agriculture plantation company is obligued to establish plasma plantation at least 20% of the total plantation area ~ under ISPO this mandatory for all, new and existing plantations
- Supporting small holder farmer to improve crop productivity ~ Development of synergy or integration of community empowerment programs from various sector and private (CSR)
- Changing forest function and optimizing the use of nonforested land for agriculture activities. More than 10 Mha of land in conversion forest are forested land, while about 20 Mha land in Production forests are non-forested land

### Land swap policy and integration of community empowerment programs from various sector and private (CSR)



#### Financing and Incentive Policies for Supporting the Implementation of SFM and REDD+

- Financing policies for the acceleration of FMU establishment,
- Incentive policies for the certification system
  - Expanding type of incentive for small business entities in getting certification ~ Increasing competitiveness of their products (wood product from illegal timber is much cheaper)
  - Providing subsidy for business entities focusing on ecosystem restoration in having the mandatory certification.
  - Providing incentive for plantation companies in getting lands for plasma farmers as support for the company in meeting certification obligations.
     Implementation of this policy could be integrated with CFM programs

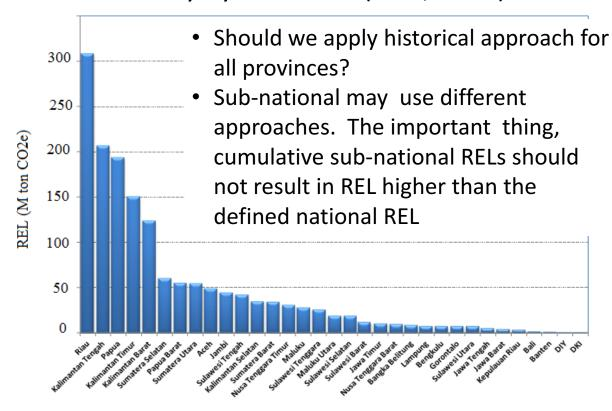
#### Financing and Incentive Policies for Supporting the Implementation of SFM and REDD+

- Financing and incentive policy for accelerating the establishment of timber plantation on degraded land and CFM for sink enhancement,
  - Incentive system for permit holders in handling land conflict problem and types of the incentive may be varied depending on level of conflicts (e.g. reducing or exemption of administration/retribution fees for certain period of time)
  - Simplifying the process of getting permit and accessing fund from the BLU-P3H
- Incentive and financing policies for conserving forest carbon and land swap (Nurrochmat, 2011).
  - Special allocation fund (Dana Alokasi Kusus, DAK) for conservation ~ will be accommodated in revision of Act No. 33/2004 (Ministry of Finance, 2011)
  - Revision of fiscal balance law to enforcing "liability rule". Current policy, the higher number of the natural resources extracted by a certain region, the bigger benefit sharing received by the region ~ Green fiscal balance shall give a proportional attention both in environment and economic side to ensure the sustainability of nature resources management

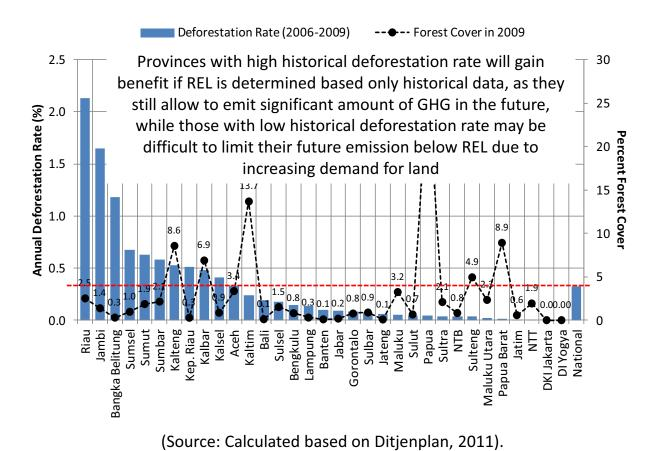
#### Reference or Baseline for Measuring effectiveness of the implementation of SFM strategy and actions in GHG reducing emission

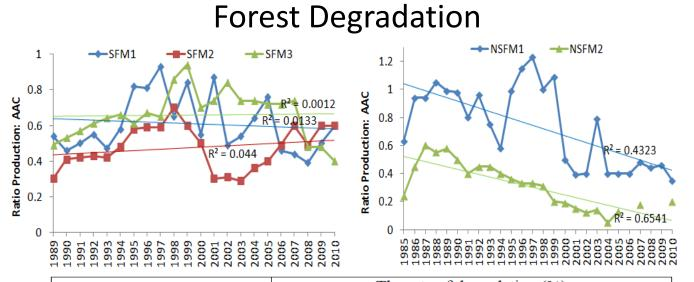
- In the SB 28 decision describes Reference Emissions Levels (REL) as "Means to establish reference emission levels, based on historical data, taking into account, inter alia, trends, starting dates and the length of the reference period, availability and reliability of historical data, and other specific national circumstances"
- Three baselines/references that are required
  - First is reference for deforestation to measure the effectiveness of the policies and programs in maintaining carbon in conservation and protection forests and reducing rate of conversion of natural forests to non-forest lands.
  - Second is reference for forest degradation to measure effectiveness of the policies and action programs related to forest management in reducing forest degradation.
  - Third is reference for sink enhancement to measure the effectiveness of the policies and program on land rehabilitation and reforestation including the use of degraded forests for timber plantation for increasing sinks

# Reference Emission Level for Land Use Change and Forestry by Provinces (MoF, 2012)



#### Deforestation





	The rate of degradation (%)			
Time period		NI GEN (	Difference	
	SFM	Non SFM	SFM & Non SFM	
1002 2011	0.37	2.25		
1992-2011	0.37	2.35	1.98	
2000-2011	0.17	2.61	2.44	
The Benefit of SFM		1992-2011	2000-2011	
The reduction of loss stand (m	1.85	2.28		
The reduction of emission fore	2.16	2.66		
The reduction of emission fore	7.93	9.76		

Source: Bahruni, 2011

#### Historical information and national circumstances used for developing Reference Level (based on Proposal Pokja Kebijakan Kehutanan, 2010)

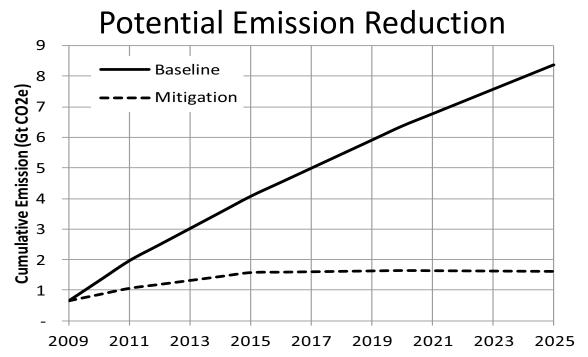
Type of Baseline	Assumption for Baseline			
Planned	All forested land in conversion forest will be released in the future for non-forest based			
Deforestation	activities			
Unplanned	Deforestation rate is the same as historical rate that occurred in period 2000-2009 until			
Deforestation	2011, i.e. about 1.5 million ha per year. Unplanned deforestation is calculated as			
	historical rate minus planned deforestation. After 2011, the rate is decreasing linearly			
	with the number of FMU development. Rate of FMU development is 12 units per year.			
Forest Degradation	Rate of wood harvesting from natural forest following APHI <sup>2</sup> scenario and illegal			
	harvesting is assumed to be the same as legal harvesting up to 2011. After 2011, the rate			
	is decreasing linearly following FMU development			
Sink Enhancement	Rate of HTI development is assumed the same as historical rate.			
for HTI				
HTR	HTR will be established only in areas that have been allocated for 2009 based on			
	Ministry Forestry Decree. Effective area that can be planted only 40% of the allocated			
HKm/HD	HKm and HD will be implemented only in area that have been allocated based on			
	Minister of Forestry Decree in 2010			
HR	Development of HR will be mainly in Java and it is estimated about 800 thousand ha is			
	still available (GNKL-PBNU, 2009).			
RHL	Rate of planting is the same as historical rate of GERHAN between 2003 and 2008 and			
	survival rate until 2011 is the same as that of West Java, i.e. 25% and then increase to			
	50% in 2016-20 and to 75% in 2021-25 as a result of FMU development			

#### Proposed Mitigation Scenarios (based on Proposal Pokja Kebijakan Kehutanan, 2010)

Reference	Assumption		
Planned	About 50% of forested land in conversion forest will be conserved by changing		
Deforestation	the status of conversion forest into production forest		
Unplanned	Deforestation rate can be reduced by 35% from the baseline rate. The		
Deforestation	effectiveness of reducing deforestation is assumed to increase as the capacity of		
	FMU improve with time.		
Forest	Illegal logging will decrease from the baseline slightly		
Degradation			
Sink	Rate of HTI development is doubled than the baseline and this will meet		
Enhancement for	government target		
HTI			
HTR	HTR could be established in 50% of all effective allocated for the program. Total		
	land allocated for HTR 5 Mha, the located close to community was only 4 Mha		
	and effective land can be planted was 40%.		
HKm/HD	All lands allocated for HKm and HD can be planted		
HR	Planting rate can be increased by 225% from the baseline as institutional capacity		
	and land status outside Java improved		
RHL	Rate of planting is doubled from the baseline and the survival rate is the same as		
	the baseline		

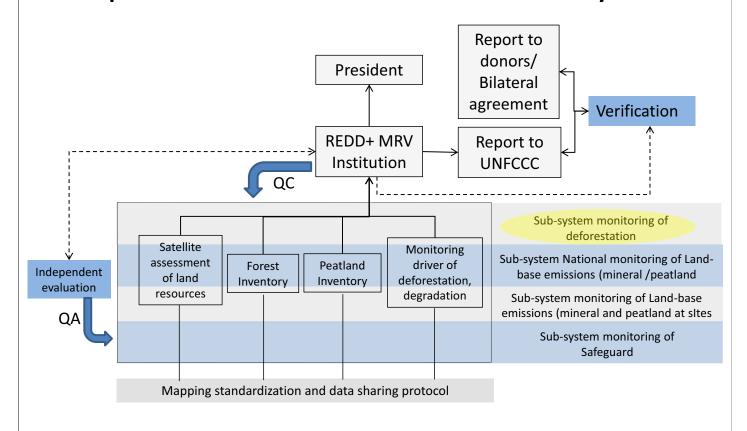
# Deforestation, forest degradation and sink enhancement under Reference and mitigation

Assumption	Scenario	2009-11	2012-15	2016-20	2020-25	Total '09-
						<b>'</b> 25
Planned Deforestation	Baseline	642	642	642	642	10272
(000 ha/yr)	Mitigation	321	321	321	321	5136
Unplanned Deforestation	Baseline	860	688	516	344	8772
(000 ha/yr)	Mitigation	688	516	258	86	5160
Forest Degradation	Baseline	13.43	15.37	18.54	23.31	297.58
(million m³/yr)	Mitigation	13.12	15.06	18.23	23.00	292.62
Sink Enhancement: HTI	Baseline	150	150	150	150	2400
(000 ha/yr)	Mitigation	300	300	300	300	4800
HTR (000 ha/yr)	Baseline	10	10	10	10	160
	Mitigation	50	50	50	50	800
HKm/HD (000 ha/yr)	Baseline	5	5	5	5	80
	Mitigation	10	10	10	10	160
HR (000 ha/yr)	Baseline	40	40	40	40	640
	Mitigation	90	90	90	90	1440
RHL (000 ha/yr)	Baseline	300	300	300	300	4800
	Mitigation	500	500	500	500	8000



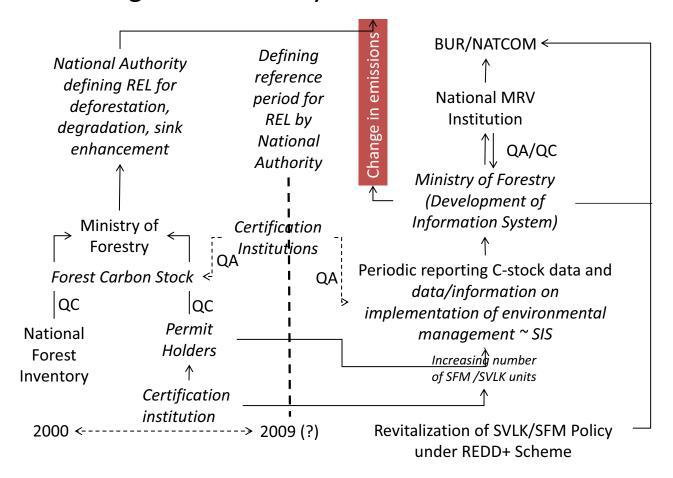
Cumulatively in the period between 2012 and 2025, total GHG emission reduction would reach 6.75 Gt CO<sub>2</sub>. The potential emission can be achieved if all enabling conditions are in place: (i) FMUs being established can function effectively, (ii) lands for the implementation of sink enhancement are safe and conflict-free, (iii) good climate investment (e.g. consistency in policy and permit process, and credit access), and (iv) field facilitators/extension services for supporting community in implementing CFM available.

#### Proposed Indonesian MRV & SIS System



(Source: REDD Task Force, 2012)

#### Linking certification system to National MRV



#### **REDD+ Safeguard Information System**

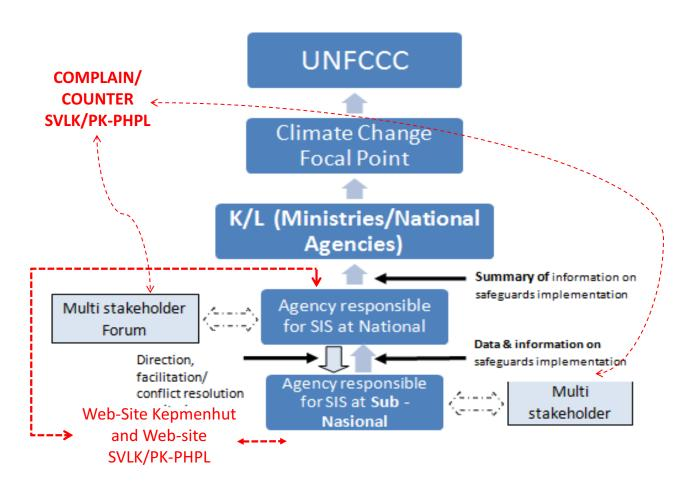
- Following the Decision 1/CP.16, developing country in the implementation of actions for REDD+ should develop safeguard information system (SIS).
- The term "safeguard" is often used in reference to measures, such as policies or procedures, designed to prevent undesirable outcomes of actions or programmes (Moss and Nussbaum, 2011).
- Safeguards are primarily designed to prevent harm in program implementation but can also support delivery of positive benefits and sustainable development goals
- In forestry sector, there are a number of policy instruments that are directly related to REDD safeguard (e.g. Forest Certification system such as PK-PHPL and SVLK)

#### Compatibility of indicators/verifiers of SVLK/PK-PHPL with REDD+ MRV/Safeguard

		Compatibility of indicators of SFM/SVLK with REDD+ MRV ad Safeguard	
		SFM	SVLK
MRV	• Indicators related to change in carbon stock	+	0
SAFEGUARD Components	NFP/ Conventions • Large scale • Small scale	+ -	+ -
	Good governance, sovereignty	+/-	+/-
	Respect indigenous peoples	-	0
	Stakeholder engagement	+	+
	BioD, natural forest, ecosystem services	+	-
	Permanence of C (RPL/PPL)	+	-
	Leakage of C (RPL/PPL)	+	0

<sup>+ =</sup> compatible; - = need adjustment; **0** = not connection

#### Proposed Institutional Structure for SIS REDD



#### Integration of forest certification system with **REDD+ MRV/SIS** National MRV All data/information related to Independent indicator/verifier of SVLK/SFM verifier Institution Safeguard sent to SIS of REDD+ & accessible Information Ministry of Forestry System (SIS) Web MoF and Independent Internal Verification Web-site verifier/ Reporting the result SVLK/SFM community Reporting of C-stock implementation measurement from Field/Fact of safeguard management units findings (Production Verifier) **Certified Units** Inaccuracy/ SVLK/SFM Discrepancy of information Adjustment of 7 Safeguard Indicator/verifier of **Components**

#### **Concluding Remark**

Clarification/re-evaluation of certification

(Complaint and appeal)

SVLK/SFM

Certification

Institutions

SVLK/SFM **KAN Mechanism** 

- Government of Indonesia has already developed strategies and action plans for SFM which will directly contribute to REDD+
- A number of financing and incentive policies are required to support the implementation of SFM strategies and action plans
- GHG emission reduction potential from the implementation of the SFM strategies between 2012 and 2025 may reach 6.75 Gt CO<sub>2</sub> cumulatively
- There are some adjustments that need to be done in the current SFM certification system to be fully compatible with REDD+ MRV and safeguard information system

### International Meeting on Forest-Based Climate Change Policies and Action Plans in Indonesia

# ANNEXES F PRESENTATIONS

# **Climate Change Policies of Forestry Sector in Korea**

Song, Kyong Ho (Korea Forest Service)





# Climate Change Policies of Forestry Sector in Korea

May, 2012

SONG, Kyong Ho
Global Forest Resources and Trade Division
Korea Forest Service

#### **Outlines**

- . Preface
- Introduction on Forest Status in Korea
- III. LOW CARBON GAS REDUCTION, GREEN GROWTH
- **IV. Basic Direction for GHG Reduction**
- **V. GHG Reduction Policy of Forestry Sector**
- **VI. Conclusion**

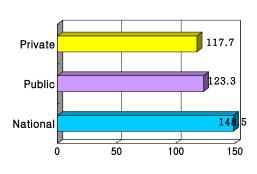
#### - PREFACE

- FORESTRY AND CLIMATE CHANGE POLICY
- CO<sub>2</sub> emission reduction, enhancement of carbon sink or conservation policies are the most interested areas among internati onal climate change policies
- Korea Forest Service will adopt and promote
   greenhouse gas reduction project through enhancement of CO<sub>2</sub> offset in Korean forests and REDD as major policy

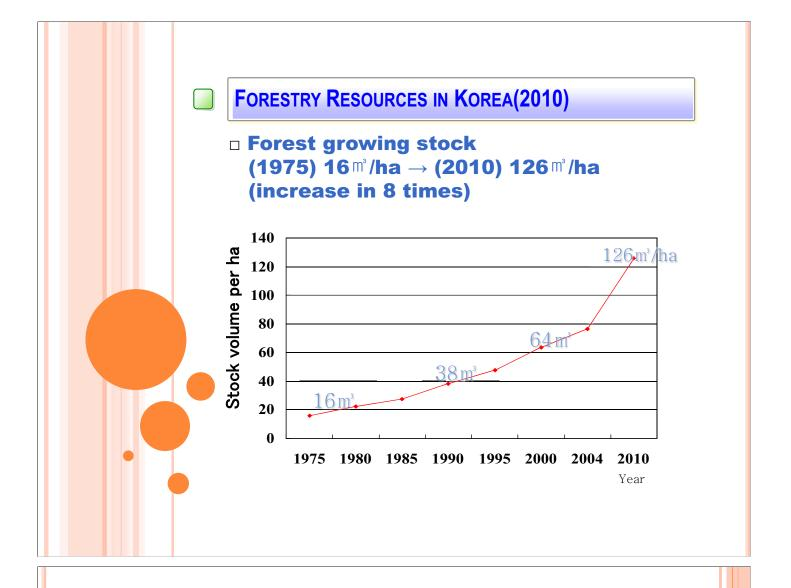
### II. INTRODUCTION ON FOREST STATUS IN KOREA

- FORESTRY RESOURCES IN KOREA(2010)
  - □ Forest area(6.4M ha): 64% of entire national territory (10M ha) in ROK
  - □ 68% OF THE FORESTS ARE PRIVATELY OWNED





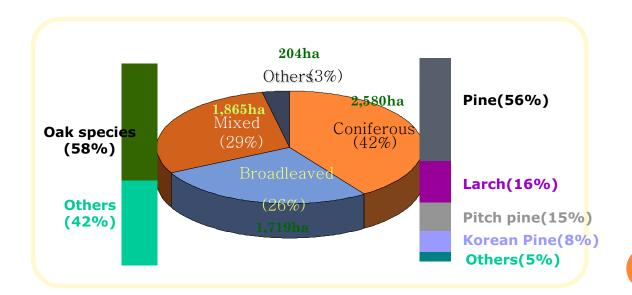
Total: 800M m3 Average: 126 m3/ha

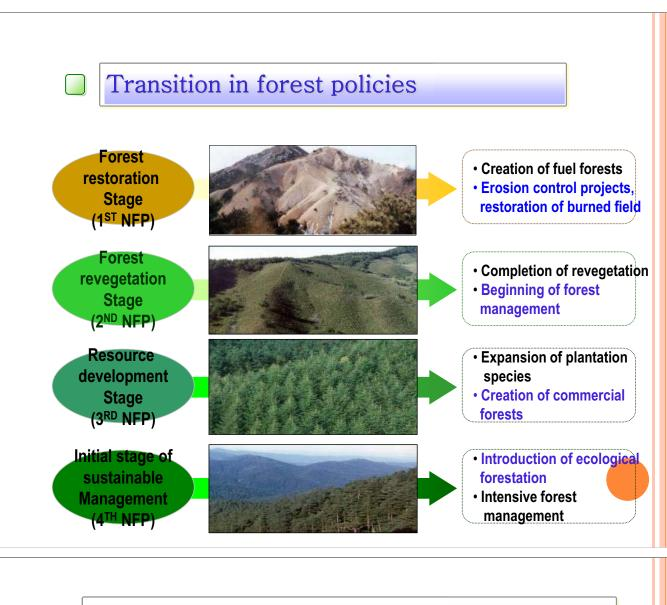


#### FORESTRY RESOURCES IN KOREA(2010)

#### FOREST TYPE DISTRIBUTION

□ Coniferous forests make up a large proportion(42%)





#### The Fifth National Forest Plan(2008~2017)

#### **Sustainable Green Welfare Nation**

- Integrated management and development of forest resources
- **Enhancement of carbon sinks in forests**
- Promotion of forest industry and competitiveness
- Conservation and management of forest ecosystem
- **(5)** Urban forests and forest recreation
- 6 International forest cooperation



#### **Enhancement of carbon sinks in forests**

- Target : a low-carbon green growth
- Plan on the voluntary emission reduction of ROK

Forest carbon sequestration by modifying the forest management in existing forests and encouraging the use of forest products

- Expansion of carbon sequestration through SFM
- Creation of urban forests and afforestation in non-forested land
- Introduction of a voluntary carbon market
- Development of the evaluation system of environmental impacts and adaptation approaches
- REDD, REDD+ activity
- Enhancement of ROK's role under Post-2012 climate change agreement

### III. Low Carbon Gas Reduction, Green Growth

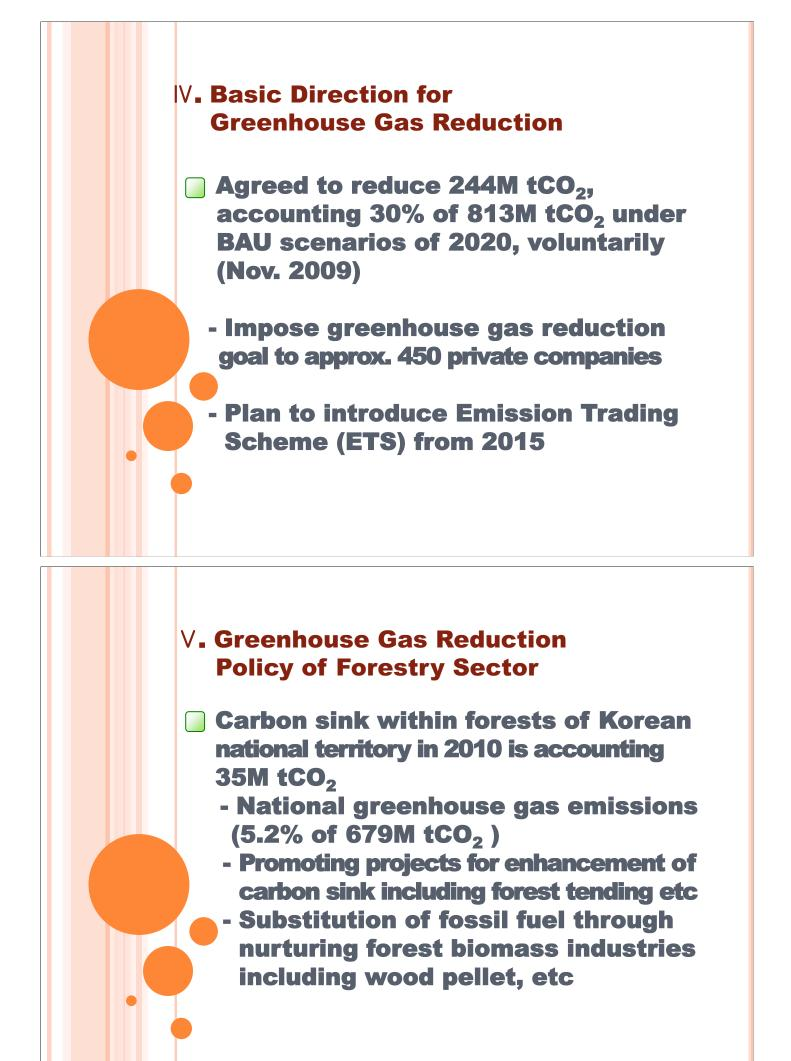


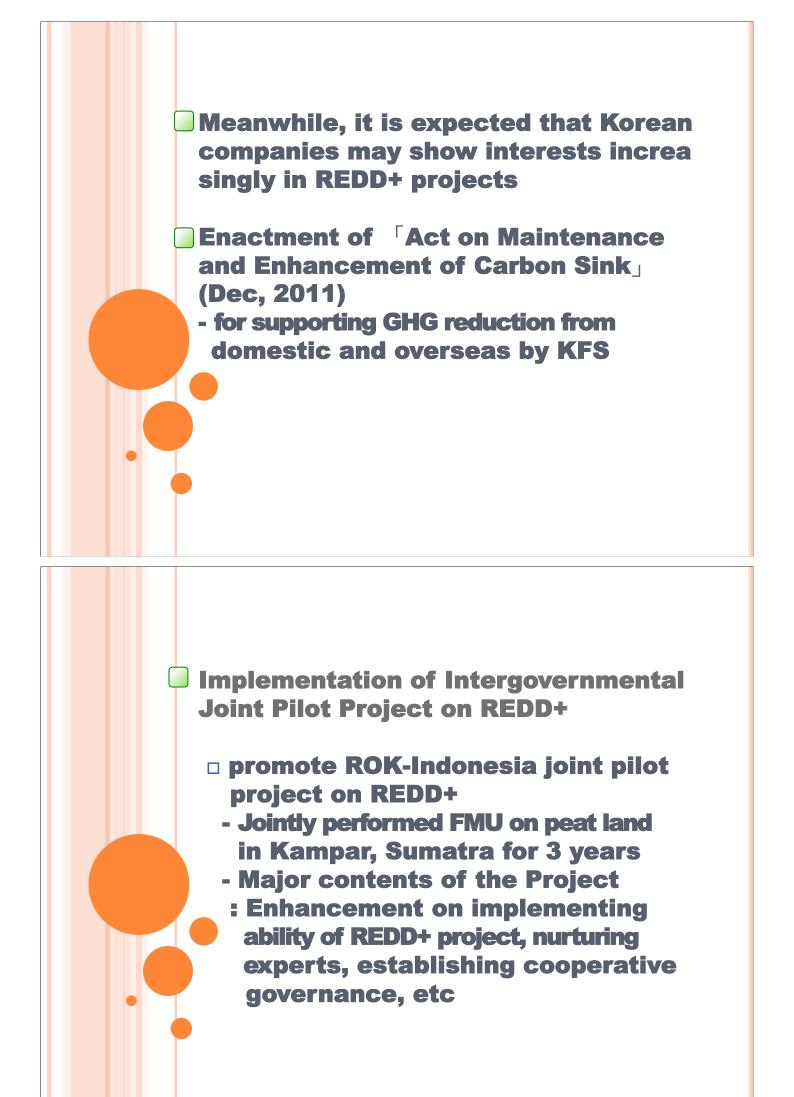
- as the new national vision for Korea, replacing the incumbent manufacturing-based, export-oriented growth paradigm and implementing Green Growth as the country's top national policy priority.



#### Key policy targets

- Reducing greenhouse gas (GHG) emissions
- Fostering green technologies and industries







- **\*\* REDD+ cooperative projects in Indonesia**(2 projects):
- Development of methodology on REDD IN Lombok
- Joint research on REDD IN Lombok

#### 20,000 ha plantation for forest biomass Projects

#### Background

Plantation for pilot project as a follow-up to the MOU on Development of Wood Biomass Energy Industry (March 2009)

#### Activities

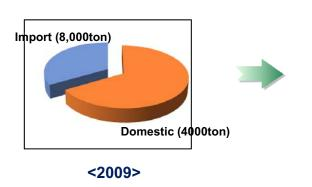
- Development of continuous system for wood biomass
  - Nursery  $\rightarrow$  plantation  $\rightarrow$  harvesting  $\rightarrow$  processing
- New plantation for wood biomass energy production (20.000ha)
- Wood pellet processing facility for the wood produced from plantation (200,000 tons/year)

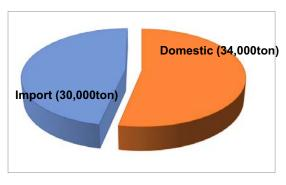
# DEVELOPMENT OF WOOD PELLET INDUSTRY WOOD PELLET MARKET SHARE IN

#### KOREA

In 2011,  $\sim$  64,000 tons of wood pellet were supplied and used mostly for heating

- 34,000 tons: Domestic production(16 companies)
- **30,000 tons: Imported**






<2011>

17

#### Wood Pellet production flow









### International Meeting on Forest-Based Climate Change Policies and Action Plans in Indonesia

# ANNEXES F PRESENTATIONS

### Forest-Based Climate Change Policies and Action Plans

N. C. Saravanan (Ministry of Environment & Forest, India)



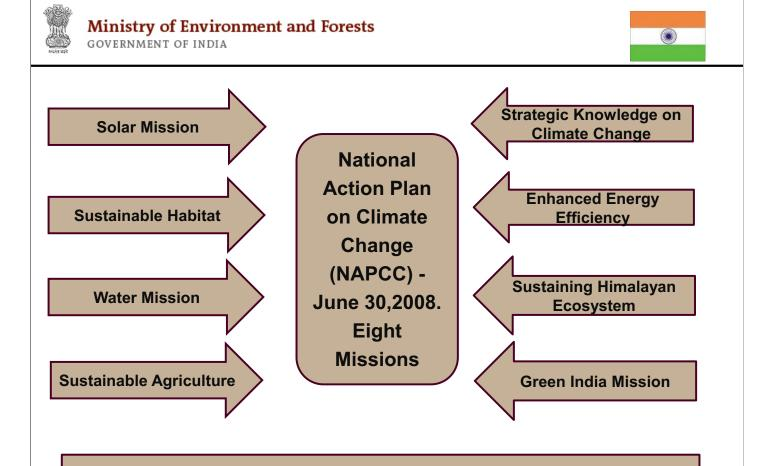






# FOREST BASED CLIMATE CHANGE POLICIES AND ACTION PLANS

May,10<sup>th</sup>,2012



Adaptation to Climate Change and Ecological Sustainability

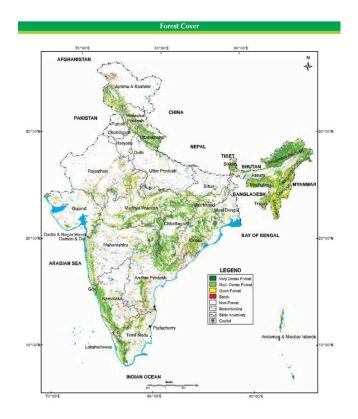
2

#### **Forests in India-Overview**



- Second largest land use
- Forest and Tree cover-23.81 (78.29 mha)
- Low per capita forest area-0.06 ha
- Growing stock 6
   thousand cu m, carbon
   stock -7 thousand m t
- 16 major Forest types and 202 sub-types

Montane-temperate-sub tropical-tropical

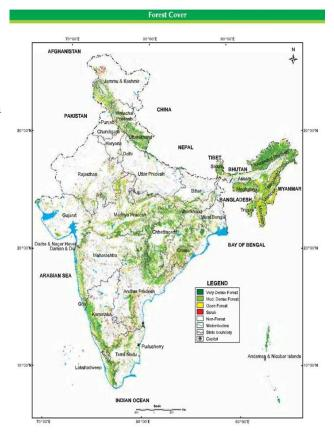


3

#### **Forests in India-Overview**



- Mostly State-owned
- ❖ Joint Forest managament committees > 1 lakh and about 22 mha
- Rich diversity Mega biodiversity 4 hot spots
- ❖ 47000 floral and 90000 faunal species
- ❖ 16.1 m ha under PA network 4.9% of GA
- ♦ 102 N.Parks 515 WLS 47 Cons. Reserves
- ❖ 39 Tiger reserves 28 elephant reserves



4



## **National Forest Policy, 1988**

- Provides the direction and support for sustainable forest management
  - Bring 33% land under forest or tree cover
  - Requirements fuel wood, fodder & small timber of rural and tribals - first charge on forests
  - Peoples involvement in forest management
  - Conservation oriented

# **National Environment Policy 2006**

Universal adoption of community based practices such as Joint Forest Management, Village Panchayats and their variants

#### Forests in India-Overview



# **Regulatory Framework**

- Strong legal frame work for protection conservation and management of forests in place
- Shared commitment of National and State Govts
- Major Legislations

Indian Forest Act 1927/ State Forest Acts Wildlife (Protection) Act 1972 Forest (Conservation) Act 1980

- reduced annual diversion of forests to 1/4th from 1980
- provides mandatory compensatory afforestation, NPV
   Forest Rights Act 2006

\_



# **Pressure on Forests**

- Forest dependent people: ~ 300 million
- About 250 million cattle graze in forests
- Large part of domestic energy needs met from fuelwood (216 mt -23% from forests)
- Productivity Gap between demand and supply
- Habitat fragmentation and degradation
- Illegal removals and trade in forest products and wildlife





'Business as Unusual': Green India Mission



# Focus on democratic decentralization

- 1. Village level institutions
- 2.Polycentric and nested organisations

# Focus on ecosystem services

- 1.Biodiversity, water ,biomass
- 2.Co<sub>2</sub> sequestration-co-benefit
- 3. Ecosystems like grasslands,

Qualitative and Quantitative improvement (5 mha + 5 mha)

# Landscape-based Approach

1.Treatment of forest and non forest areas2.Key drivers of degradation

Green India Mission

New cadre of Community Youth as Foresters

#### **Mission Details- Mission Aim**



# Respond to climate change by a combination of adaptation and mitigation measures, which would help

- 1.
- •Enhancing carbon sinks in sustainably managed forests and other ecosystems;
- 2.
- Adaptation of vulnerable species/ecosystems to the changing climate; and
- 3
- Adaptation of forest-dependant communities

#### **Mission Details- Mission Objectives**



- 1.
- Increased forest/tree cover on 5 m ha & improved quality on 5 m ha
- 2.
- ecosystem services and carbon sequestration as a result



forest-based livelihood income for 3 million



•Enhanced annual CO2 sequestration of 50-60 million tonnes by the year 2022





#### The Landscape Approach-Identification of operational units



#### L1 units

- Vulnerability to climate change
- Forest cover
- Wastelands
- Vulnerable population

#### L2 Units (5000-10000 ha operational units)

- Biodiversity richness and habitat
- Poverty and dependency
- Ground water
- Forest type and ratio of forest
- · Rainfed farming

#### L3 Units Working units

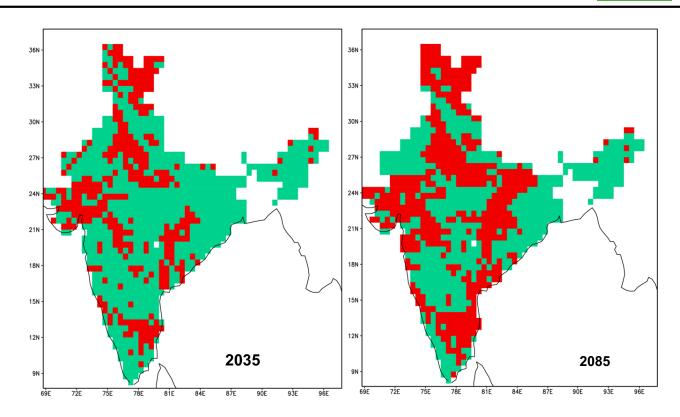
Hi-resolution imagery

- •Resource use maps
- •Boundaries/cadast ral maps

11

## **Forest Vulnerability to Climate Change**



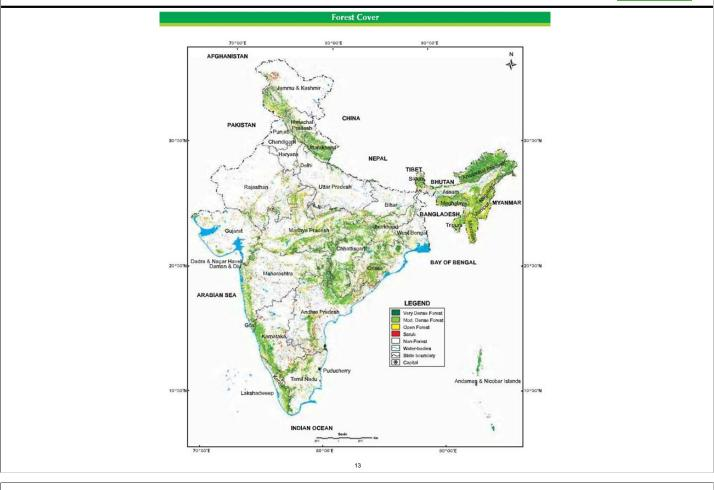


Vulnerable grids (marked red) (2035 and 2085)

12

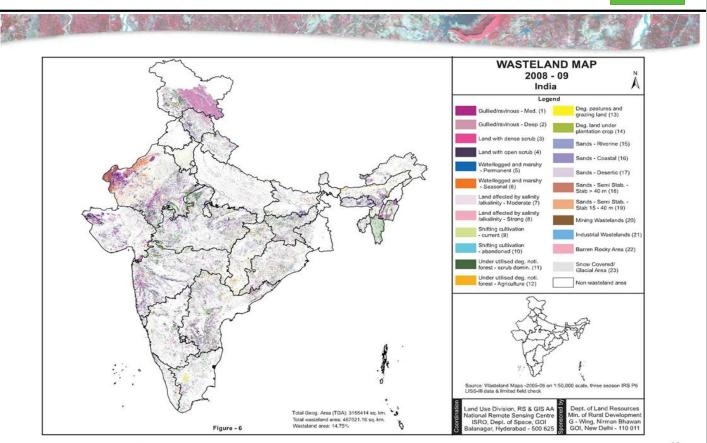
#### **Forests Cover**





#### **WASTELAND MAP OF INDIA**






#### **Mission Details**



#### C. Mission Outputs: 5mn ha quality improvement and 5mn ha new forest cover

- 1. Qualitative improvement of forest cover/ ecosystems in:
  - 1.5 m ha dense forests
  - 3.0 m ha of degraded forests
  - 0.4 m ha of grasslands
  - 0.1 m ha of wet lands
- 2. Creating new forest cover through ecorestoration/afforestation
  - 1.8 m ha of scrub, mangroves, ravines, cold desert, shifting cultivation areas, abandoned mining area
  - 0.2 m ha of urban peri urban
  - 3.0 m ha of agro/social forestry; no cultivable land
- 3. Improved livelihoods,
- 4. Community institutions manage forests
- 5. Project area households adopt fuel wood efficiency and alternative RE devices





15

#### Mission Details-Sub Missions and Cross-cutting Initiatives



# (1) 5 Sub Missions (10 million ha)

- (2) Corridors: Identification and working with an array of stakeholders to maintain cover; rapid agency response in case of crop raiding
- (3) Livelihood enhancement: Provision of Rs 15-20 lakh for each village (30,000 villages)

- (4) Support to
  Community
  Conserved Areas (
  about 14,000 sacred
  grooves)
- (5) Improved fuel use Efficiency and alternative energy devices - 3 million Households
- (6) Identifying and protecting areas of hydrological significance

#### **Mission Details**



#### **Means to achieve Mission Objectives**

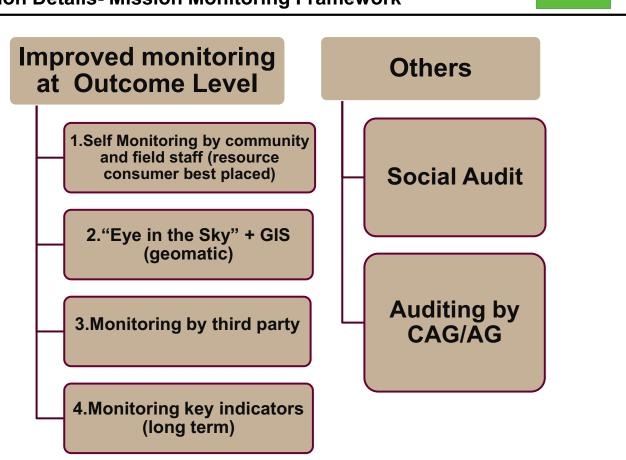


- Decentralized Forest Governance:
- Supremacy of Gram Sabha and its Committees (Polycentric approach, not 'one size fits all')
- Revamping Forest Development Agency (FDA)
- · Engaging new stakeholders:
- NGOs and Schools/Colleges: over 1 lakh NGC schools;10,000 colleges, NSS/NCC
- Private sector especially in agro forestry, institutional lands, abandoned mines
- Convergence with existing programs and other Missions
- **Research:** Need assessment; adaption options, carbon capture potential by forest types, etc.
- REDD Plus Cell: Strategy; technical advice on REDD+ matters to Ministry and States
- A People's Programme: Outreach/Communication; Space for meaningful engagement

17

#### **Mission Details- Mission Monitoring Framework**





18

#### **Mission Details**



#### H. Timeframe

- Mission to run 2011-2022
  - Mission implementation to coincide with 12th and 13th Five year
     Plan (from 2012 -13)
  - Year 1 (2011-2012) to be preparatory year

19

#### **Mission Details - Mission Organisation**



**National:** An autonomous society under Chair of Minister & Governing council

**State Level:** Revamped State Forest Development Agency

**District Level:** Revamped District FDA, linked to District Planning Committee

Village level: Gram Sabha and its Committees;

 In VI schedule area the Village Councils and Traditional Village Institutions

**In Urban Areas:** Ward level Committees /RWAs with support from Municipal organizations and the Forest Deptt.

#### **Preparatory year**



Awareness and outreach

Micro planning

Landscape Survey Entry point Activities and Soil Moisture conservation

Nursery Development

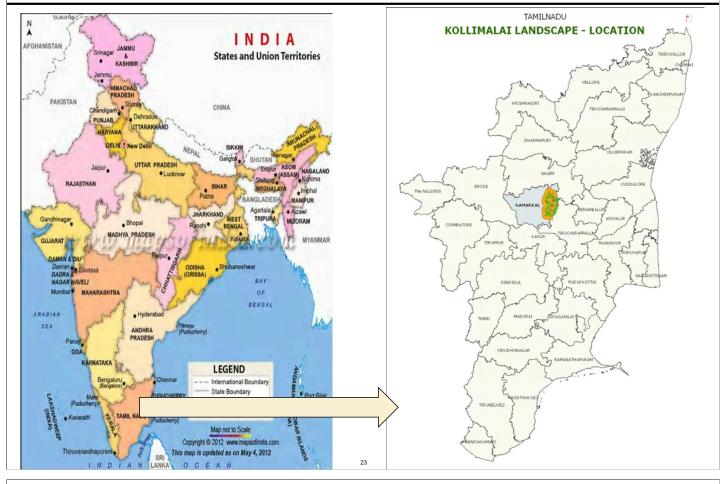
21

# **Case Study**



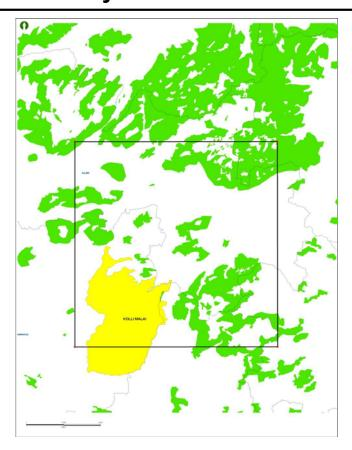
# Kolli hills in Namakkal District of Tamilnadu





## **Case Study**

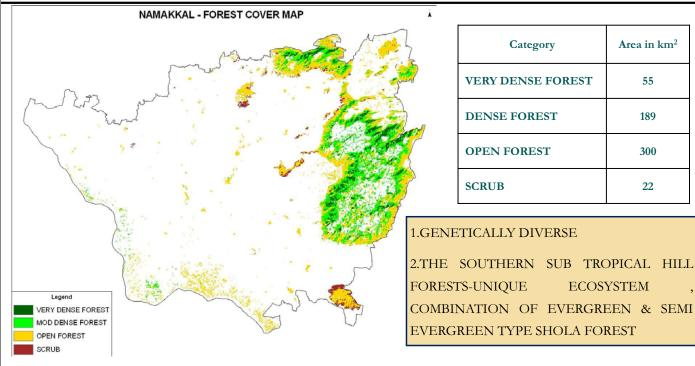




## Vulnerability

KOLLIMALAI FALLS WITHIN
THE GRID OF FOUR
VULNERABLE POINTS



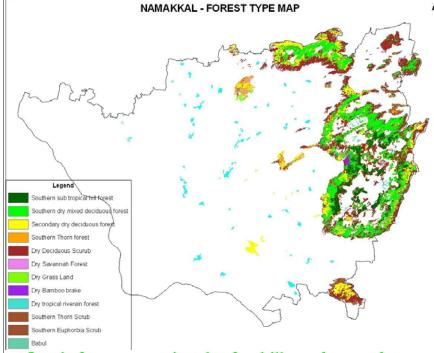


In Kolli hills most of the forest regions are under sever exploitation, the dense forest cover in many areas are vanishing at an alarming rate. People who are in and around depend on forest for fuel wood, cattle grazing and non-timber forest produces.

2

#### **Case Study**





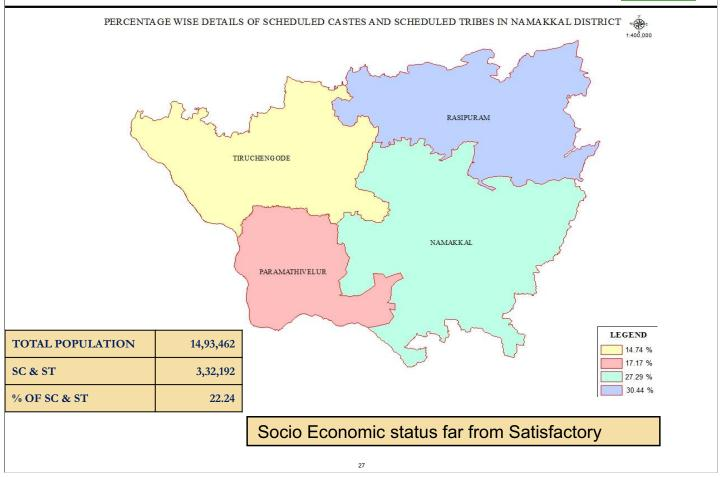
Scrub forest occupies the foothills and extends up to 800 m, the deciduous forest occurs from 700 m to 1000 meters. The Southern sub tropical hill forests, a combination of Evergreen/semi evergreen shola forests available from 1000 m to 1400 m.

FOREST TYPE	AREA IN Ha
Southern sub tropical hill forests	4669
Southern dry mixed deciduous forests	15650
Southern dry deciduous forests	8640
Southern thorn Forests	1117
Dry deciduous scrub	20072
Dry savannah forests	205
Dry grass lands	225
Dry bamboo brakes	159
Dry tropical riverain forests	302
Southern thorn Scrub	1281
Southern euphorbia scrub	137

26

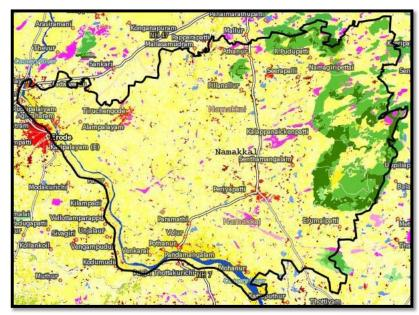
#### **NAMAKKAL DISTRICT - SC & ST POPULATION MAP**



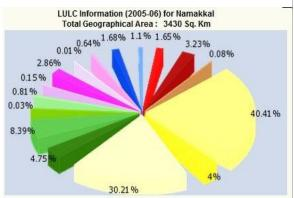


# **Case Study**



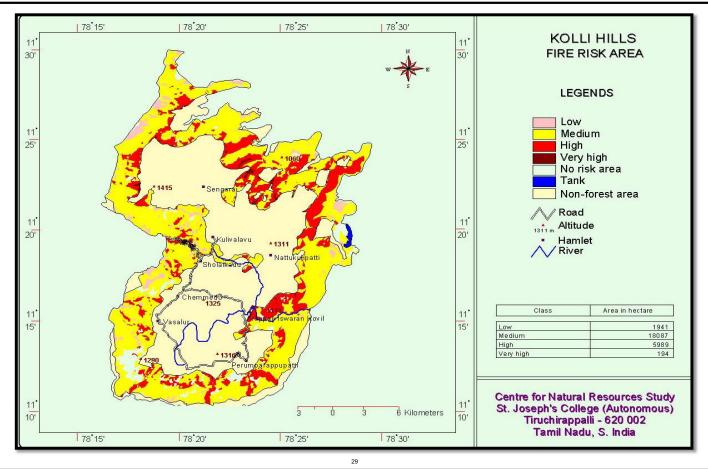


Dependent on Agriculture, poor yield, low income, health, literacy rate



LULC Class	Area (Sq.Km)	LULC Class	Area (Sq.Km)
Builtup, Urban	56.68	Builtup,Rural	110.65
Builtup,Mining	2.78	Agriculture,Crop land	1386.21
Agriculture,Plantation	137.07	Agriculture,Fallow	1036.13
Forest,Evergreen/ Semi evergreen	162.87	Forest, Deciduous	287.64
Forest,Forest Plantation	1.05	Forest, Scrub Forest	27.93
Barren/unculturable/ Wastelands, Salt Affected land	5.02	Barren/unculturable/ Wastelands, Scrub land	98.06
Barren/unculturable/ Wastelands, Sandy area	0.42	Barren/unculturable/ Wastelands, Barren rocky	22.12
Wetlands/Water Bodies, River/Stream/canals	57.55	Wetlands/Water Bodies, Reservoir/Lakes/Ponds	37.82





#### **Case Study**



# **GIM IMPLEMENTATION - OBJECTIVES**

- INCREASE FOREST / TREE COVER
- IMPROVE QUALITY OF FOREST COVER
- IMPROVE ECO SYSTEM SERVICES INCLUDING BIODIVERSITY, HYDROLOGICAL SERVICES AND CARBON SEQUESTRATION
- INCREASE FOREST BASED LIVELIHOOD INCOME
- **ENHANCED ANNUAL CO2 SEQUESTRATION**
- CONSOLIDATION OF THE EARLIER EFFORTS
- ENHANCING TREE COVER OUTSIDE FOREST AREA IN KOLLIMALAI LANDSCAPE THROUGH AGRO FORESTRY



# **STRATEGIES**

- IMPROVING LAND BASED ASSETS TO AUGMENT INCOME
- SOIL AND MOISTURE CONSERVATION
- PROVIDING BASIC AMENITIES, CREATING COMMUNITY ASSETS SUCH AS COMMUNITY HALLS, LIBRARY ETC.
- CREATING WAGE BASED OPPORTUNITIES AND CAPACITY BUILDING
- AIDED NATURAL REGENERATION OF DEGRADED FOREST AREA
- IMPROVING TRIBAL AND LAND BASED ASSETS TO AUGMENT INCOME

31

#### **Case Study**



TOTAL AREA OF THE LANDSCAPE	88,470 Ha
KOLLIMALAI RFs AREA	28198 Ha
AREA OF OPERATIONAL UNIT FOR 10 YEARS	About 5,000 Ha
AREA OF WORKING UNIT PER ANNUM	About 500 Ha



SUB-MISSION 1: ENHANCING QUALITY OF FOREST COVER - MODERATELY DENSE FORESTS AND OPEN FORESTS, MOSTLY ON FRINGE VILLAGES.

SUB-MISSION 2: ENHANCING TREE COVER IN URBAN AND RURAL TRACTS COVERING INSTITUTIONAL LANDS, MUNICIPAL LANDS, INDUSTRIAL HOUSES ETC.

SUB-MISSION 4: AGRO FORESTRY (INCREASING BIOMASS AND CREATING CARBON SINKS) COVERING NON-FOREST LANDS LIKE ROADS ETC.





33

## **Case Study**



IT IS PROPOSED TO IMPLEMENT GIM THROUGH 56 JFMCs/GRAMSABHAS OVER A PERIOD OF 10 YEARS



Sl.No	Forest Area	Non Forest Area
1	Pongamia pinnata	Artocarpus integrifolia
2	Azadirachta indica	Tectona grandis
3	Emblica officinalis	Gmelina arborea
4	Ficus religiosa	Grevillea robusta
5	Terminalia arjuna	Bamboo sps.
6	Syzygium cumini	
7	Dalbergia sisso	
8	Bamboo sps.	

35





# Thank You

# International Meeting on Forest-Based Climate Change Policies and Action Plans in Indonesia

Jakarta, May 10 – 11, 2012

#### **ANNEXES**























Event Covered News on Local Newspaper: Agro Indonesia Vol. VII, No. 401, May 21 – 28, 2012 – Page 13

# TTO pun Kaqumi Pola Usaha Baqi Hasil

Koperasi Perumahan Wanabakti tanaman Jati Unggul Nusantara Keberhasilan Usaha Bagi Hasil Nusantara (UBH-KPWN) dalam dalam masalah pola bagi hasil belakangan, terutama dalam imbasnya memberdayakan Kekaguman ITTO terutama mengundang kekaguman mengembangkan bisnis Organisasi Kayu Tropis lembaga internasional, dikembangkan KPWN Internasional (ITTO). (JUN) ternyata juga keuntungan yang

naman Jati Unggul Nusantara (JUN) oleh UBH KPWN. Seperti diketahui, dalam pengembangan bisnis JUN, pihak UBH KPWN melibatkan 5 pilar. Mereka itu al itu terlihat ketika sedikitnya 36 delegasi dari 20 negara anggota -ITTO yang melakukan kunjungan kerja ke Cikampek, Jawa Barat pada Jumat (11/5), untuk menyaksikan dan mewawancarai langsung petani penggarap yang dilibatkan dalam pengembangan bisnis penaterdiri dari pemilik modal, pemilik lahan, petani penggarap, perangkat desa serta ekonomi pedesaan.

kepada petani, dan tentunya pengelola Dalam dialog santai di areal tanaman jati (Tectona grandis) di Desa Cikopo, dan Desa Cinangka, Kecamatan Bungur Asri, Kabupaten Purwakarta, Jawa Barat para delegasi bebas menanyakan apa HRH KPWN sendiri.

menanam JUN berusia 2 tahun sebanyak Di sekitar wilayah Di lokasi ini, UBH KPWN telah 50.000 pohon dan berusia 4 bulan sekitar Purwakarta sendiri telah tertanam JUN sekitar 225.000 pohon. 51.240 pohon.

# Cecar pertanyaan

Para delegasi pun terlihat sangat antusias terhadap bisnis UBH KPWN yang melibatkan petani kecil di sekitar kawasan itu. Rupanya, sebelumnya sudah dapat in-

untungan ini -- lewat video yang diputar di bus sepanjang perjalanan dari Manggala menuju lokasi. Begitu tiba di lokasi, mereka banyak yang masih penasaran, formasi singkat mengenai pola bagi keterutama mengenai keterlibatan dan hakhak petani penggarap.

mereka dapat upah sebagai pemelihara pohon serta punya hak menerima bagian Itu sebabnya, sejumlah delegasi minta kepada petani penggarap. Benarkah dari jerih payahnya, mulai dari menanam, keterangan langsung alias konfirmasi memelihara JUN sampai saat panen nanti?

seorang petani, Kosim Zainal, apakah boleh menanam palawija di lahan yang yang menerjemahkan, Zainal menjawab wilayah Yogyakarta, petani bebas mengembangkan palawija yang akan Seorang delegasi bertanya kepada ditanami JUN? Melalui Bambang Miarso memang dibolehkan. Menurut Bambang, yang kebetulan supervisor UBH JUN dikembangkan, apakah ubi jalar, jagung, kedele, kacang panjang atau kacang tanah.

kepada 5 pilar yang bergabung dalam takan, hasil tumpangsari itu seluruhnya Delegasi tadi melanjutkan pertanyaannya kepada Zainal, yang kebetulan juga Kepala Desa Cikopo, apakah hasil tumpangsari itu nantinya juga dibagi pengembangan bisnis JUN. Dia menga-

belumnya di negara lain. Mereka mengaku

belum pernah didengar dan diterapkan sebaru mengetahui dan menyaksikan sendiri tanaman JUN dengan menggunakan pola bagi hasil yang melibatkan 5 pilar. Dalam obrolannya itu, mereka yakin pola bagi

> Delegasi lain tampaknya kurang yakin, dan dia mencecar Zainal dengan pertanyaan apakah hasil penjualan tumpangsari itu nantinya akan dipotong dari hak petani setelah JUN dipanen. Zainal "Hak petani penggarap tetap utuh, yakni 25% dari hasil penjualan menjadi hak petani penggarap. menyatakan tidak.

pakan yang pertama dikembangkan di

hasil dengan melibatkan 5 pihak meru-

Untuk itu, para delegasi berjanji akan membantu mengkampanyekan pola ini ke seluruh dunia, minimal ke sejumlah negara

setelah 5 tahun panen nanti."

Bambang Miarso, yang mewakili upah manajemen JUN, menyatakan bahwa hasil penjualan tumpangsari merupakan bonus bagi petani yang rajin memanfaatkan lahan sela. Di samping hasil tumpangsari, pihak manajemen masih memberikan dibayarkan setiap 3 bulan.

# Kampanyekan

Fakta ini yang membuat kagum ITTO.



nya tak lain Ir Hariyono Soeroso, MM Delegasi ITTO berfoto bersama petani Jati Unggul Nusantara dan Pengurus UBH KPWN. Beberapa delegasi menerangkan, pola usaha bagi keuntungan versi UBH-KPWN

dengan 5 pilar tersebut, mengaku hanya berdasarkan insting kepantasan dan kelayakan saja. Meski begitu, dia mengaku sempat pusing untuk menetapkan besaran persentasi pembagian yang dianggap adil Hariyono sendiri, yang ditanya siapa yang memberi inspirasi pola bagi hasil dan bijaksana serta tetap dapat menarik pemilik uang dan pemilik lahan untuk yang kini Direktur Utama UBH KPWN.

Sampai sekarang, mulai dari awal Hariyono mengaku tidak ada gurunya ataupun buku panduan yang bisa dibeli di perencanaan hingga pengembangan JUN, toko buku. "Gurunya adalah pengalaman," investasi di JUN.

katanva.

penjualan merupakan teladan yang perlu

memberdayakan ekonomi pedesaan.

yang akan dikunjunginya. Mereka yakin, pelibatan petani secara langsung dan memberikan hak berupa bagian dari hasil dicontoh dan dikembangkan dalam upaya Seorang peserta delegasi yang penasaran tak urung bertanya siapa yang mencetuskan ide pola bagi hasil dengan melibatkan 5 unsur tadi. Bambang Miarso menjawab, tokoh yang pertama kali memperkenalkan dan sekaligus melaksanakan-

hasil. Tanaman jati yang berumur 5 tahun Karena itu, sejak menghitung Dan dia mengaku tak pernah lepas syukur bahwa hitungannya itu kini mulai memetik bibit unggul semuanya dilakukan sambil berjalan dan belajar (learning by doing). pembagian keuntungan, sampai pemilihar sudah bisa panen dan ada pembelinya. 🔊 🗚







RED - PD 007/09 Rev. 2 (F)

Manggala Wanabhakti Build. Block IV 7<sup>th</sup> Floor Room A709 Jl. Gatot Subroto, Senayan, Jakarta - Indonesia 10270

Phone: +62-021-5703246 Ext. 5400

Fax: +62-021-37750400 Email: <u>ittoredpd7@gmail.com</u> Website: http://www.red-pd79.org/